English as a second language in Victorian government schools 2005

Department of Education & Training Victoria



Published by Multicultural Programs Unit Learning Programs Branch Student Learning Division Office of Learning and Teaching Department of Education & Training 33 St Andrews Place East Melbourne Victoria 3002 June 2005

Also published on <www.sofweb.vic.edu.au/lem/esl/index.htm>

© Copyright State of Victoria 2006

This publication is copyright. No part may be reproduced by any process except in accordance with the provisions of the *Copyright Act 1968*.

Authorised by Department of Education & Training 2 Treasury Place East Melbourne Victoria 3002

Printed by: Corporate Copy

ISBN: 0 7594 0434 8

For further information on English as a second language (ESL) programs in Victorian government schools, go to <www.sofweb.vic.edu.au/lem/esl/index.htm> or telephone (03) 9637 2039.

Preface

This report provides information on English as a second language (ESL) programs and support services in Victorian government schools for 2005. It is based on:

- Data from the Language Background other than English census conducted in all government schools in August 2005
- New arrivals data for the Commonwealth funding period from 1 November 2004 to 31 October 2005
- Data from the English as a Second Language (ESL) Survey completed in August 2005 by all schools in receipt of ESL index funding and/or multicultural education aide funding in their 2005 school global budgets
- Interpreting and translating data for 2005.

Part 1 provides contextual information and broad data relating to students from language backgrounds other than English and information on support provided to schools. It sets the context for the following two parts.

Part 2 provides information on ESL provision for newly arrived students in intensive ESL settings.

Part 3 provides information on ESL provision for students from language backgrounds other than English in mainstream schools.

Eleven appendices provide supplementary information. This report is published online and is available, together with previous reports, at <www.sofweb.vic.edu.au/lem/esl/eannu.htm>

Acronyms and abbreviations

EFT Equivalent full-time	
EMR Eastern Metropolitan Region	
ESL English as a second language	
GIP Gippsland Region	
GMP Grampians Region	
HME Hume Region	
LBOTE Language Background other than English census	
LMR Loddon Mallee Region	
LMERC Languages and Multicultural Education Resource Ce	ntre
NMR Northern Metropolitan Region	
SMR Southern Metropolitan Region	
VCAA Victorian Curriculum and Assessment Authority	
WMR Western Metropolitan Region	

Contents

Preface		
	abbreviations	
List of figures	s and tables	6
Part 1: Introd	luction	7
ESL and the b	roader education and training context	7
	tudent group	
Data collection	1	8
Students' lang	uage backgrounds	9
Students' cour	ntries of birth	11
Support servic	es	12
Part 2: ESL f	or newly arrived students	14
Students' lang	uage backgrounds	16
Programs for 1	newly arrived students	17
English langua	age schools and centres	17
Summary data		23
Part 3: ESL i	n mainstream schools	24
ESL index fun	ding	24
ESL programs	in mainstream schools	26
Multicultural e	education aides	30
Support for pa	rents and schools	31
Appendices		33
Appendix 1:	ESL publications	
Appendix 2:	ESL newly arrived students by country of birth and region, government	
	schools, Victoria, 2005	34
Appendix 3:	ESL newly arrived students by eligibility and region, government schools,	
	Victoria, 2005	36
Appendix 4:	ESL newly arrived students by language and region, government schools,	
	Victoria, 2005	
Appendix 5:	English language schools and centres, Victoria, 2005	40
Appendix 6:	Location of intensive outposting and visiting outposting programs, governme schools, Victoria, 2005	
Appendix 7:	ESL index funding levels, government schools, Victoria, 2005	44
Appendix 8:	Government primary schools receiving ESL index funding, Victoria, 2005	
Appendix 9:	Government secondary schools receiving ESL index funding, Victoria, 2005.	
	Government schools receiving multicultural education aide funding, Victoria, 2005	
Appendix 11:	Interpreting and translating assignments, government schools, Victoria, 2005	

List of figures and tables

Figure 1	Main language spoken at home by students from language backgrounds other than English, government schools, Victoria, 2005	9
Figure 2	Students eligible for ESL Index funding by country of birth, government schools, Victoria, 2005	11
Figure 3	ESL newly arrived students by country of birth, government schools, Victoria, 2005	15
Figure 4	ESL newly arrived students by residency status and region, government schools, Victoria, 2005	15
Figure 5	Language backgrounds of ESL newly arrived students, government schools, Victoria, 2005	16
Figure 6	Primary ESL program types, government schools, Victoria, 2005	27
Figure 7	Primary teachers with ESL qualifications or currently undertaking ESL qualifications teaching in ESL programs, government schools, Victoria, 2005	27
Figure 8	Secondary ESL program types, government schools, Victoria, 2005	28
Figure 9	Secondary teachers with ESL qualifications or currently undertaking ESL qualifications teaching in ESL programs, government schools, Victoria, 2005	29
	Students from language backgrounds other than English by main	
Table 1	Students from language backgrounds other than English by main language spoken at home and region, government schools, Victoria, 2005	10
Table 2	Students from language backgrounds other than English by country of birth and region, government schools, Victoria, 2005	12
Table 3	Outreach services provided to schools and students, government schools, Victoria, 2005	19
Table 4	Number of students accessing isolated ESL student support program by sector, region and visa type, government schools, Victoria, 2005	20
Table 5	Number of students accessing isolated ESL student support program by year level, government schools, Victoria, 2005	20
Table 6	Students in ESL new arrival programs, government schools, Victoria, 2001–2005	23
Table 7	ESL programs by school type and funding allocation, government schools, Victoria, 2005	25
Table 8	ESL index funding by region, government schools, Victoria, 2005	25
Table 9	Types of students in ESL programs, government schools, Victoria, 2005	29
Table 10	Multicultural education aides by region, government schools, Victoria, 2005	30
Table 11	Multicultural education aides by school type, government schools, Victoria, 2005	30

Part 1: Introduction

ESL and the broader education and training context

The ESL program in Victorian government schools aims to meet the educational needs of students from culturally and linguistically diverse backgrounds who are learning English as a second or additional language. It fits within the Government's vision set out in *Growing Victoria Together: A vision for Victoria to 2010 and beyond* and the Government's goal of high quality education and training for lifelong learning.

Education is the key to creating a dynamic, successful community and improving all Victorians' life opportunities. Victoria must be a place where children get the best possible start to their education and where people of all ages are motivated to keep learning. (*Growing Victoria Together* 2005: 10)

The ESL program supports two of the three Growing Victoria Together performance measures:

- The proportion of Victorian primary students achieving the national benchmark levels for reading, writing and numeracy will be at or above the national average.
- By 2010, 90 per cent of young people in Victoria will successfully complete Year 12 or its equivalent.

Department's Corporate Plan

The Department of Education & Training's (DE&T) 2003–2006 Corporate Plan sets out the vision, mission, objectives and strategies of the Department for the three-year period. The ESL program supports the Department's vision – an assured future for all Victorians and a prosperous society through learning. The program also aligns with the Department's mission of providing high-quality education and training that:

- Raises achievement
- Reduces disparity
- Leads to opportunities.

The ESL program contributes to the Corporate Plan strategy to 'improve curriculum and qualifications' to meet the learning needs of the target group of students.

Blueprint for Victorian Government schools

Released in November 2003, the *Blueprint for Victorian Government Schools* has as one of its priority areas 'recognising and responding to diverse student needs'. The *Blueprint* has clear implications for the wide range of ESL learners and for programs and support services for students from language backgrounds other than English. The key objective of *Flagship Strategy 2 – Developing a New Resource Allocation Model* was to put students at the centre of education funding.

A review of ESL index funding was carried out in 2004 and was implemented in the 2005 Student Resource Package. Appendix 7 outlines the changes to ESL Index funding levels and explains the inclusion of student family occupation as an additional funding indicator.

Defining the student group

In 2005, 133,798 students in government schools (approximately 25 per cent) were from language backgrounds other than English. Of these, 4,322 were newly arrived in Australia. More than 100 languages were spoken in their homes.

A student is defined as having a language background other than English if either the student or one or both parents was born in a non-English speaking country. The term 'language background other than English' is considered to relate to both cultural and linguistic aspects of students' backgrounds. Of this broad group, 35,863 (26.8 per cent) met the criteria for ESL index funding. That is, English was not the main language spoken at home and they had been enrolled in an Australian school for less than five years.

Extending services to government school students for whom English is a second language is a Victorian government priority. Included in these services is the provision of specific ESL programs to improve the educational opportunities and outcomes of these students. Services include:

- Intensive programs for newly arrived ESL students
- Support for ESL students in mainstream school
- Support for parents/guardians and school communities.

Data collection

The DE&T collects three main sources of data about language background other than English students. These are used to maintain accurate records on students for whom English is a second language for planning and funding purposes and for State and Commonwealth accountability requirements.

Language background other than English census

This census provides detailed information on students from language backgrounds other than English who are enrolled in government schools in Victoria. All schools complete the census in August each year, providing details such as students' main language spoken at home and date of enrolment in an Australian school. ESL index funding for the following year is based on this census.

New arrivals data collection

The Department collects data on newly arrived students twice a year in accordance with Commonwealth funding requirements. There are two Commonwealth funding periods -1 November to 30 June (period A) and 1 July to 31 October (period B).

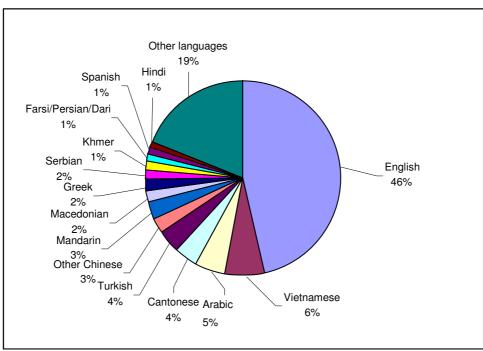
ESL survey

The ESL survey conducted annually by the Office of Learning and Teaching, seeks information from all schools in receipt of ESL index funding. The survey provides a profile of the range of ESL learners and the types of ESL programs in government schools.

Students' language backgrounds

Figure 1 is based on data collected from the Language Background other than English census and shows the percentage distribution of the main language spoken in the homes of students. The broad definition of language background other than English (see page 8) accounts for the high percentage of students recorded as speaking English as the main language at home.

Figure 1: Main language spoken at home by students from language backgrounds other than English, government schools, Victoria, 2005



Source: LBOTE Census 2005

The regional distribution of students from language backgrounds other than English in 2005 appears in Table 1.

Language	Total	WMR	NMR	EMR	SMR	BSW	GMP	LMR	HME	GIP
Arabic	7,434	1,479	3,948	547	1,031	24	15	33	354	3
Cantonese	5,045	838	447	2,811	891	17	7	20	6	8
English	60,877	10,164	11,174	16,282	15,160	2,215	1,057	1,709	1,680	1,436
Farsi/Persian/Dari	1,775	143	136	510	940	24	7	5	10	-
Greek	2,486	510	847	595	465	13	8	18	19	11
Hindi	1,616	292	271	419	610	8	3	3	8	2
Khmer	1,821	35	79	208	1,479	4	1	12	-	3
Macedonian	2,567	1,050	1,284	42	106	73	2	-	7	3
Other Chinese	3,770	598	389	1,822	899	22	10	10	7	13
Mandarin	3,052	275	435	1,666	639	16	6	3	6	6
Samoan	1,605	291	585	26	628	1	-	42	32	-
Serbian	2,235	666	244	208	988	106	13	1	9	-
Turkish	4,939	959	2,843	171	666	38	3	101	157	1
Vietnamese	8,556	4,349	1,142	988	1,995	28	11	25	3	15
Subtotal	107,778	21,649	23,824	26,295	26,497	2,589	1,143	1,982	2,298	1,501
Other languages ¹	26,020	6,680	5,126	4,366	8,673	435	119	283	242	96
Total	133,798	28,329	28,950	30,661	35,170	3,024	1,262	2,265	2,540	1,597

Table 1:Students from language backgrounds other than English by main language spoken
at home and region, government schools, Victoria, 2005

¹ This group comprises more than 110 languages with fewer than 1500 speakers per language. Source: LBOTE census 2005

Students' countries of birth

Figure 2 is based on data collected from the Language Background other than English census and shows the percentage distribution of the country of birth of students. The broad definition of language background other than English (see page 8) accounts for the high percentage of students recorded as being born in Australia.

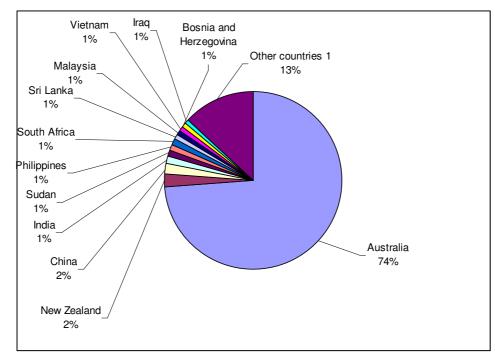


Figure 2: Students eligible for ESL Index funding by country of birth, government schools, Victoria – 2005

The regional distribution of students from language backgrounds other than English by country of birth in 2005 appears in Table 2.

Source: LBOTE census 2005

Country of birth	Total	WMR	NMR	EMR	SMR	BSW	GMP	LMR	HME	GIP
Australia	98,972	21,525	22,921	22,162	23,844	2,403	1,045	1,820	1,843	1,409
New Zealand	3,029	631	598	497	1,111	16	11	105	48	12
China	2,286	258	334	1,059	588	19	8	6	10	4
India	1,894	250	236	646	702	8	8	10	22	12
Sudan	1,750	669	171	223	660	26	_	1	-	Ι
Philippines	1,518	551	243	204	350	70	13	26	32	29
South Africa	1,320	88	89	536	464	29	31	39	27	17
Sri Lanka	1,246	119	170	451	477	6	8	2	11	2
Malaysia	1,125	157	91	657	189	6	2	12	7	4
Vietnam	1,088	516	158	123	274	2	2	10	_	3
Bosnia and Herzegovina	1,049	323	108	56	497	59	_	_	4	2
Iraq	1,048	39	755	30	52	2	_	15	155	-
Other countries ¹	17,473	3,203	3,076	4,017	5,962	378	134	219	381	103
Total	133,798	28,329	28,950	30,661	35,170	3,024	1,262	2,265	2,540	1,597

Table 2: Students from language backgrounds other than English by country of birth andregion, government schools, Victoria, 2005

¹ This group comprises more than 170 countries with fewer than 1000 students per country.

Source: LBOTE census 2005

Support services

The provision of appropriate ESL programs for students from language backgrounds other than English is a key strategy in the achievement of the Government's goal of high-quality education and training for lifelong learning. With almost 25 per cent of the population from a language background other than English, the provision of appropriate ESL programs in Victorian government schools for those students who need ESL teaching is an essential element of the education system.

Multicultural Programs Unit

The Multicultural Programs Unit in the Office of Learning and Teaching coordinate services to support students and families from language backgrounds other than English in order to assist schools to improve students' access to high-quality education.

Newly arrived students

Support for ESL newly arrived students in Victorian government schools is outlined in Part 2.

Post-newly arrived students

Support for post-newly arrived students in Victorian government schools is outlined in Part 3.

Support for teachers

Curriculum materials

Over the last few years, curriculum materials have been developed by the Department of Education & Training and the Victorian Curriculum and Assessment Authority (VCAA) to support teachers of students who are ESL learners. The *ESL Companion to the English Curriculum and Standards Framework II* provides a broad overview of the stages of English language development and sets out the framework for ESL teacher support materials written in Victoria. The *ESL Companion to the Victorian Essential Learning Standards* was developed during 2005. See Appendix 1 for a list of ESL publications.

Languages and Multicultural Education Resource Centre

The Languages and Multicultural Education Resource Centre (LMERC) is a specialist resource centre supporting programs in Victorian schools in the following areas:

- ESL
- Languages other than English
- Multicultural education
- Studies of Asia
- Anti-racism, human rights, citizenship and peace education.

LMERC is located at 150 Palmerston Street, Carlton 3053, telephone (03) 9349 2400. The website is <www.sofweb.vic.edu.au/lem/lmerc/index.htm>.

Interpreting and translating services

See 'Support for parents and schools' in Part 3.

Part 2: ESL for newly arrived students

Newly arrived ESL learners are defined as those who meet the eligibility criteria for Commonwealth per-student funding for the target group of students. They include permanent residents from language backgrounds other than English in need of intensive English language tuition. To be eligible for Commonwealth funding, students must enrol in an intensive ESL program within six months of their arrival in Australia if they are in Years 1 to 12, or within 18 months of arrival if they are in the Preparatory year.

The Commonwealth Government provided a once only per-student grant of \$5,039 in 2005 for each eligible newly arrived student. Funding for all of the capital works (buildings and related facilities) for the program and various grants and allowances were provided by the State Government.

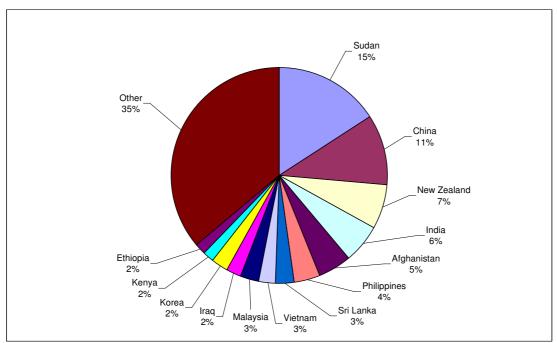
In addition to those students who meet Commonwealth, criteria, a significant number of new arrivals who do not meet the residency criteria, as well as students on bridging visas seeking asylum, are able to access an intensive program if they are eligible to enrol as non-feepaying students in government schools.

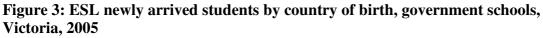
In 2005, 4,322 new arrivals from more than 120 countries enrolled in Victorian government schools. The majority, 2,949 (68 per cent), including 22 on temporary protection visas, met Commonwealth eligibility criteria. The other 1,373 students (32 per cent) did not meet the residency criterion. These included students on New Zealand passports and students on bridging or temporary visas.

Countries of birth of newly arrived students

The countries of birth of newly arrived ESL students vary from year to year and reflect world events and Commonwealth immigration policy. In 2005, the highest numbers of students were born in Sudan, China, New Zealand and India, as shown in Figure 3. A complete list of newly arrived ESL students by country of birth and region can be found in Appendix 2.

A number of students holding New Zealand passports are from Polynesian self-governing countries in a free association with New Zealand and have New Zealand citizenship, for example, students from the Cook Islands. An increasing number of ESL newly arrived students enter Australia via New Zealand.

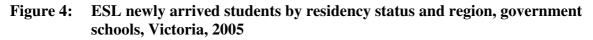


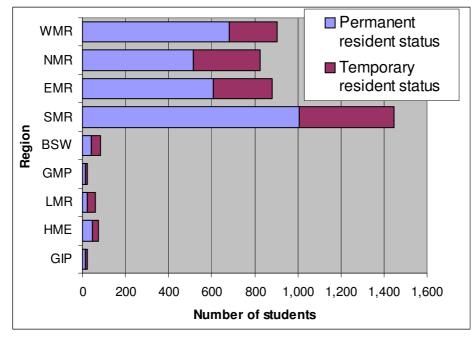


Source: New Arrivals Data Collection 2005

Regional distribution of newly arrived students

In 2005, 4,061 (94 per cent) of newly arrived students were enrolled in schools in the four metropolitan regions and 261(6 per cent) in non-metropolitan regions. Figure 4 shows the regional distribution of newly arrived students in 2005. Data by region relating to eligibility is provided in Appendix 3.





Source: New Arrivals Data Collection 2005

Students' language backgrounds

The 4,322 ESL new arrivals who enrolled in Victorian government schools in 2005 spoke more than 100 languages. The top five language groups were Other African (571 students), Arabic (391), Mandarin (384), Farsi/Persian/Dari (235) and Other Chinese (178).

Figure 5 shows the percentage breakdown of the main languages spoken by ESL newly arrived students in Victoria. See Appendix 4 for a distribution of these students, by language, among the nine regions.

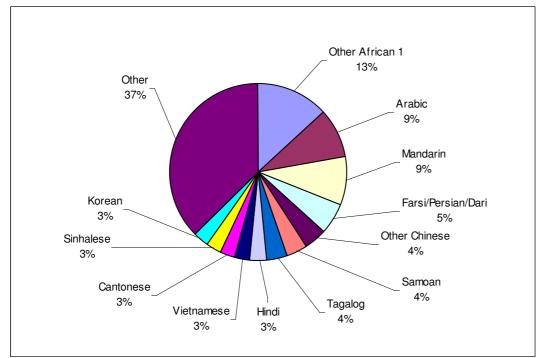


Figure 5: Language backgrounds of ESL newly arrived students, government schools, Victoria, 2005

Source: New Arrivals Data Collection 2005

Programs for newly arrived students

In the government sector, newly arrived primary and secondary ESL students are able to attend an intensive English language program to prepare them for mainstream schooling. Ideally, students undertake an intensive English language program at one of the English language schools and centres in the metropolitan area. Alternative programs for students who are unable to attend an English language school or centre are outlined below.

There are four broad categories of students catered for within the New Arrivals Program:

- Permanent residents of Australia who attract Commonwealth funding
- Temporary residents of Australia who do not attract Commonwealth funding but satisfy all Commonwealth eligibility criteria except permanent residency
- Students on temporary protection visas
- Permanent and temporary residents of Australia who fall outside the Commonwealth eligibility criteria in terms of length of time in Australia but are in need of intensive ESL support.

The following data refers to the first three categories of students – permanent and temporary resident students enrolling within their eligibility period.

English language schools and centres

In 2005, the New Arrivals Program was delivered principally through four English language schools, five English language centres, the Geelong English Language Program and the Shepparton New Arrivals Program (see Appendix 5).

Students usually participate in a full-time, intensive program at an English language school or centre for from two to four terms, and are taught English within the context of the key learning areas. The smaller classes and the high number of contact hours enable teachers to deliver an intensive program tailored to the differing needs of students. This helps them to adapt as quickly as possible to the Australian education system and society. Programs are structured to promote smooth transition into mainstream schools. Students can enrol directly in an English language school or centre or are referred by a mainstream school or community organisation.

Of the 4,322 new arrivals in 2005, a total of 1,510 (34.9 per cent) enrolled in English language schools or centres. Of these, 613 were primary students (22.9 per cent of total primary newly arrived students) and 897 were secondary students (54.5 per cent of total secondary newly arrived students).

In 2005, a total of 44.4 equivalent full-time (EFT) primary teachers and 79.4 EFT secondary teachers catered for the needs of up to 481 primary and 637 secondary students at any one time. Throughout the year, ESL contingency funding was made available to English language schools or centres where the numbers of new arrivals exceeded target enrolments.

Outposting

Newly arrived primary students are often unable to travel long distances to one of the intensive ESL programs in English language schools and centres in the metropolitan area. Participation in an outposting program is an alternative for these students.

There are two sorts of outposting programs coordinated by English language schools and centres with programs for primary students:

- Intensive primary teachers from an English language school or centre are assigned to a mainstream primary school, or a cluster of schools, to provide an intensive new arrivals program for eligible students. Students are grouped according to their stage of schooling and English language needs and receive an intensive English language program for up to four days a week. They remain enrolled in their host school and participate in the host school program when not in an intensive ESL class. In 2005, 369 primary newly arrived students (13.8 per cent of total primary new arrivals) received an intensive ESL program through outposting in a total of 22 locations.
- Visiting primary teachers from an English language school or centre visit a number of primary schools within a serviceable geographical area where new arrivals are enrolled. These teachers divide the week among the schools, following a timetable that best meets the needs of the targeted students. In 2005, 231 primary newly arrived students (8.6 per cent of total primary new arrivals) received a visiting outposting program in a total of 69 locations.

See Appendix 6 for a list of intensive outposting and visiting outposting locations in 2005.

Outreach services

In 2005, new arrivals continued to enrol in metropolitan schools that were not accustomed to catering for such students. Many newly arrived students, particularly those of primary age, were not readily able to access existing new arrivals programs and support. Outreach services coordinators supported schools in catering for these students and in raising the awareness of schools of the support available under the New Arrivals Program.

Outreach services coordinators are based in each of the four metropolitan English language schools, providing services to schools within their regions:

- Blackburn English Language School Eastern Metropolitan Region
- Collingwood English Language School Northern Metropolitan Region
- Noble Park English Language School Southern Metropolitan Region
- Western English Language School Western Metropolitan Region.

In cooperation with schools, outreach services coordinators:

- Assist teachers to assess the English language learning needs of newly arrived students
- Recommend the most suitable support program available, such as attendance at an English language school or centre, or an outposting or visiting outposting program, or, where these options are not appropriate, assist in developing an individual/school-based program for the student
- Provide information to schools and parents about the New Arrivals Program
- Ensure that schools are aware of the full range of community settlement and educational support services available to students and their families.

Table 3 shows that a total of 440 students were assessed in their schools by outreach services coordinators.

English language School and Region	Nu	Totals			
	Term 1				
Blackburn (EMR)	47	17	13	34	111
Collingwood (NMR)	28	38	32	6	104
Noble Park (SMR)	32	23	47	42	144
Western (WMR)	39	22	14	6	81
Totals	146	100	106	88	440

Table 3:	Outreach services provided to schools and students, government schools,
	Victoria, 2005

Isolated ESL Student Support Program

Eligible primary and secondary newly arrived students needing ESL support in nonmetropolitan and metropolitan fringe areas can receive assistance through the Isolated ESL Student Support Program.

There are two forms of support:

- **Direct** funding is provided to release an ESL-qualified teacher on staff, or to employ an ESL-qualified casual relief teacher, to provide ESL support to the student.
- **Mentor** where an ESL-qualified teacher is not available, funding is provided to the school enable a staff member to attend an English language school or centre for a twoday mentor support program, during which areas such as monitoring ESL development, resource selection and teaching strategies are covered. The participating school then receives funding to employ a casual relief teacher while the staff member supports the newly arrived student.

Twelve schools participated in the mentor scheme in 2005; and 42 participated in the direct scheme.

Table 4 shows that a total of 87 students from 54 schools accessed the program during 2005.

	Primary				Secondary	/				
Region	Number	Number of students			Number	Number of st	Total			
	of schools	Permanent	Temporary	Total	of schools	Permanent	Temporary	Total		
BSW	5	3	5	8	-	-	-	-	8	
GMP	11	5	8	13	1	1	-	1	14	
LMR	8	10	4	14	2	3	-	3	17	
HME	7	7	3	10	2	3	2	5	15	
GIP	4	7	1	8	1	-	2	2	10	
EMR	2	1	1	2	-	-	-	-	2	
WMR	1	1	-	1	-	-	-	-	1	
SMR	3	7	-	7	2	6	-	6	13	
NMR	4	2	2	4	1	1	2	3	7	
TOTALS	45	43	24	67	9	14	6	20	87	

Table 4:Number of students accessing the isolated ESL student support program
by sector, region and visa type, Government schools, Victoria, 2005

Students in the following year levels were supported by the isolated ESL student support program.

Table 5:Number of students accessing the isolated ESL student support program by
year level, government schools, Victoria, 2005

Primary						
Prep	24					
Year 1	13					
Year 2	5					
Year 3	5					
Year 4	12					
Year 5	5					
Year 6	5					
	Secondary					
Year 7	6					
Year 8	3					
Year 9	3					
Year 10	6					
TOTAL	87					

New Arrivals Kit

Schools in non-metropolitan and outer-metropolitan areas with isolated new arrivals can borrow the New Arrivals Kit from Languages and Multicultural Education Resource Centre (LMERC). The kit consists of a selection of ESL resources and materials, which is sent from LMERC to schools on request. In 2005, approximately 60 kits were made available to schools.

Several Department of Education & Training publications, including *Where's English?*, *Beginning ESL: Support material for primary new arrivals, No English: Don't panic, No English 2: Questions and answers* and *Language games for ESL students* were provided free to schools with the kit.

Geelong English Language Program

A team of teachers working in the Geelong English Language Program provided support for new arrivals in the Geelong area. In 2005, 2.7 EFT primary teachers and 1.0 EFT secondary teacher provided ESL program support to 23 primary and 21 secondary students. The program is based on a visiting teacher model.

Shepparton New Arrivals Program

A new arrivals program was established in the Shepparton area in 1997. In 2005, 2.6 EFT teachers working in a cluster of primary and secondary schools provided a program for 20 primary and 21 secondary new arrivals. These teachers also supported post-new arrival students in the cluster.

In-school support programs

In-school support programs for newly arrived ESL students had the highest number of students (2,060) of all program types in 2005. They included any or all of the following in flexible combinations so that the needs of newly arrived students were identified and supported in their mainstream schools:

- Outreach services provided by English language schools and centres
- ESL support materials in hard-copy, video and CD-ROM formats
- ESL website
- New Arrivals Kit
- Access to the LMERC Resource Centre
- Interpreting and translating services.

Additional support for refugee students

During 2005, the number of new arrival students entering primary and secondary schools on refugee and humanitarian visas with little, no, or severely interrupted schooling increased significantly.

Initiatives introduced in 2005 to provide additional support for these students were designed to:

- Increase school communities' capacity to understand and meet the needs of students with disrupted, little or no schooling
- Strengthen existing ESL programs and provision.

These initiatives included:

- Additional funding to English language schools and centres for literacy support
- The appointment of transition coordinators to English language schools and centres to further support the transition of students from intensive English language programs to mainstream schools
- The development of guidelines for providing bridging programs in mainstream schools for ESL learners with little, no or disrupted schooling
- In consultation with regions, additional funding to selected schools to support the literacy needs of ESL students
- Meetings with Local Learning and Employment Networks to discuss approaches to meeting the needs of young refugee people
- Support for the Refugee Education Partnership Project.

Summary data

Summary 2005 data for the various components of the ESL New Arrivals Program appears in Table 6 below. The previous four years are shown for comparative purposes.

Program	2001	2002	2003	2004	2005	Difference
Drimony						2004 – 2005
Primary						
English language schools and centres	348	497	618	579	613	34
Geelong English Language Program	26	21	17	36	23	-13
Shepparton New Arrivals Program	12	72	47	15	20	5
Outposting – intensive	337	267	251	312	369	57
Outposting – visiting	37	151	178	192	231	39
Isolated support	48	36	50	38	55	17
In-school	1,260	1,015	1,014	1,124	1,365	241
Subtotal	2,068	2,059	2,175	2,296	2,676	380
Secondary						
English language schools and centres	708	816	878	881	897	16
Geelong English Language Program	20	29	8	15	21	6
Shepparton New Arrivals Program	4	23	31	7	21	14
Isolated support	8	4	23	10	13	3
In-school	516	469	558	553	695	142
Subtotal	1,256	1,341	1,498	1,466	1,647	181
Primary and secondary						
English language schools and centres	1,056	1,313	1,496	1,460	1,510	50
Geelong English Language Program	46	50	25	51	44	-7
Shepparton New Arrivals Program	16	95	78	22	41	19
Outposting – intensive	337	267	251	312	369	57
Outposting – visiting	37	151	178	192	231	39
Isolated support	56	40	73	48	68	20
In-school	1,776	1,484	1,572	1,677	2,060	383
Total	3,324	3,400	3,673	3,762	4,323	561

Table 6:	Students in ESL new arrival programs, government schools, Victoria, 2001–
	2005

Source: New Arrivals data collections 2001–2005

Part 3: ESL in mainstream schools

In 2005, 458 mainstream schools were provided with ESL index funding. Two hundred and forty three schools received funding for multicultural education aides to support students from language backgrounds other than English.

ESL index funding

ESL index funding is allocated to schools through their school global budget to provide ESL programs and support. For the 2005 school year, funding was based on data collected from the Language Background other than English census conducted in all government schools in August 2004. Since not all students from language backgrounds other than English require specific ESL teaching, students are required to satisfy the following two criteria to be eligible for ESL index funding:

- The main language spoken at home is not English
- Students have been enrolled in an Australian school for less than five years.

Using these criteria, 35,863 of a total of 133,798 students from language backgrounds other than English were identified as eligible for ESL support in 2005. A weighted formula reflecting both the length of time in an Australian school and the stage of schooling was then applied to the students identified. Schools were required to meet a funding threshold of \$11,500 (primary) and \$24,300 (secondary) before being eligible for ESL index funding. See Appendix 7 for ESL index levels, weightings and per-student funding rates for 2005.

Allocation of resources

Table 7 indicates that in 2005 more than \$31.2 million of ESL index funding was allocated to government schools via their global budgets to provide ESL programs. During 2005, ESL contingency funding was also allocated to a number of primary and secondary schools to assist them to provide support for ESL students who had enrolled since the August 2004 census. Some of these schools were already receiving ESL index funding and had their allocations augmented, while others reached the funding threshold through the contingency process.

Table 7:ESL programs by school type and funding allocation, government schools,
Victoria, 2005

School type	Number of schools	Funding (\$)
Primary ¹	352	20,635,995
Primary–secondary (primary programs) ²	8	554,496
Subtotal primary	360	21,190,491
Secondary	88	9,611,700
Primary-secondary (secondary programs) ²	10	461,899
Subtotal secondary	98	10,073,599
Total	458	31,264,090

¹ Boardwalk PS was funded as a primary school for 2005. It subsequently became a P-9 and underwent a name change to Carranballac P-9 College

 2 Primary–secondary schools include P–12 and P–8 schools. Eight primary–secondary schools received funding for both primary and secondary ESL programs.

Source: Department of Education & Training 2005

For a listing of schools that received ESL index funding in 2005, see Appendix 8 (primary schools) and Appendix 9 (secondary schools).

Regional distribution

Table 8 shows the distribution of ESL index funding to regions for primary and secondary ESL programs.

Region	Primar	y programs	Secondar	y programs	Total programs		
	Number	Funding (\$)	Number	Funding (\$)	Number	Funding (\$)	
WMR	83	6,037,440	23	2,635,319	106	8,672,759	
NMR	90	5,847,459	23	2,033,217	113	7,880,676	
EMR	80	2,616,015	22	1,669,447	102	4,285,462	
SMR	89	6,076,770	26	3,398,510	115	9,475,280	
BSW	6	159,942	1	115,801	7	275,743	
GMP	-	-	-	-	-	-	
LMR	6	144,837	1	39,616	7	184,453	
HME	6	308,028	2	181,689	8	489,717	
GIP	-	-	-	-	-	-	
Total	360	21,190,491	98	10,073,599	458	31,264,090	

Table 8: ESL	index funding	by region.	, government schools,	Victoria, 2005
--------------	---------------	------------	-----------------------	----------------

Source: Department of Education & Training 2005

ESL programs in mainstream schools

There are several possible models for the organisation of ESL programs in mainstream schools. The choice of model depends on factors such as students' age and maturity, length of time in Australia, fluency and literacy in their first and/or other languages, educational background prior to arrival in Australia, migration or refugee experiences, and relative familiarity with English and instruction in English.

Schools used the following broad program types to describe their ESL programs in the annual ESL Survey in 2005:

- **Direct intensive instruction** direct intensive ESL teaching in similar-needs or parallel classes in which the ESL teacher uses content from the mainstream program, including transition classes for students who have recently exited from an English language school or centre
- **Team teaching** team teaching and/or support teaching where ESL and mainstream teachers plan and teach together
- **Other** programs not covered by the above.

Programs in primary schools

A total of 352 primary schools, as well as eight primary–secondary schools, received ESL index funding or ESL contingency funding in 2005 and were required to complete the 2005 ESL Survey. A copy of the current ESL Survey is available at </www.sofweb.vic.edu.au/lem/esl/esch.htm#survey>.

As a measure of whole-school planning for ESL, responses indicated that 64.2 per cent of surveyed primary schools reflected the needs of ESL students in a specific way in their school charter, and 36.1 per cent of schools reported that ESL student achievement was reported in their 2004 school annual reports.

On a statewide basis, direct intensive instruction (63.2 per cent) and team teaching (26.6 per cent) were the preferred ESL program types in primary schools. Other program types made up the remaining 10.2 per cent. Figure 6 shows a breakdown of program types by region.

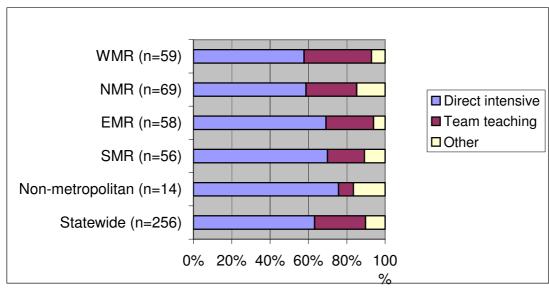
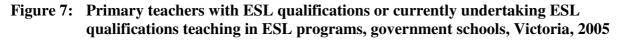


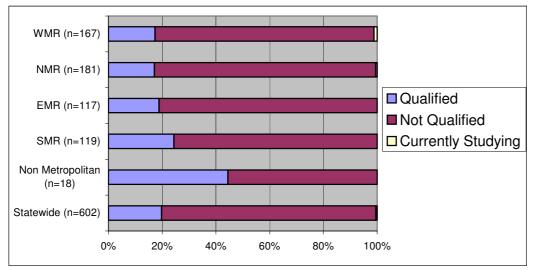
Figure 6: Primary ESL program types, government schools, Victoria, 2005

n = the number of schools with primary ESL programs Source: ESL Survey 2005

Primary ESL teacher qualifications

Of the 602 teachers involved in delivering primary ESL programs statewide, 19.8 per cent of teachers had a specialist ESL qualification (an increase on 2004), 1.0 per cent were studying for an ESL qualification and 80.2 per cent had no specialist ESL qualification. Figure 7 provides a regional breakdown of teachers and their level of ESL qualification working in ESL programs in primary schools. The higher incidence of qualified primary teachers in ESL programs in non-metropolitan regions compared with metropolitan regions occurred in the context of a relatively small number of ESL teachers (18) in non-metropolitan regions. Nevertheless, where ESL programs existed, non-metropolitan schools were more likely to assign a qualified ESL teacher to the program than metropolitan schools.





n = the number of teachers working in primary ESL programs Source: ESL Survey 2004

Programs in secondary schools

A total of 88 secondary schools, as well as eight primary–secondary schools, received ESL index funding and were required to complete the 2005 ESL Survey.

As a measure of whole-school planning for ESL, responses indicated that 74.2 per cent of surveyed secondary schools reflected the needs of ESL students in a specific way in their school charter, and 70.1 per cent of schools reported that ESL student achievement was reported in their 2004 school annual reports.

On a statewide basis, direct intensive programs accounted for 87.8 per cent of secondary ESL programs, team teaching 4.5 per cent and other program types made up the remaining 7.7 per cent.

Figure 8 shows a percentage breakdown of program types by region. Direct intensive ESL programs were more common in secondary schools than primary schools. This reflected the different teaching contexts of primary and secondary schools.

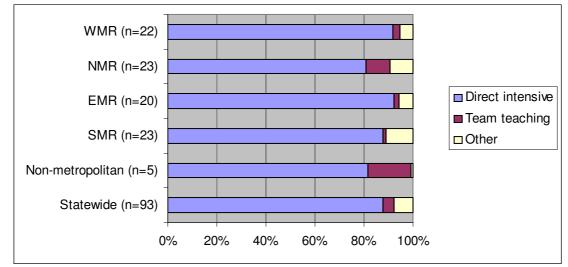


Figure 8: Secondary ESL program types, government schools, Victoria, 2005

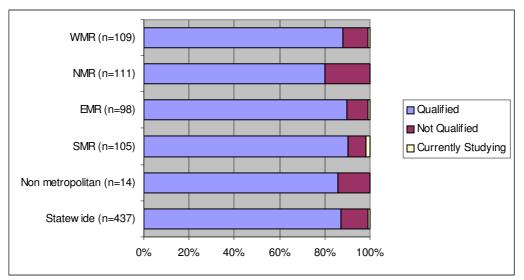
n = the number of schools with secondary ESL programs Source: ESL Survey 2004

Secondary ESL teacher qualifications

Of the 437 teachers involved in delivering secondary ESL programs statewide, 87.0 per cent of teachers had a specialist ESL qualification, 11.2 per cent did not have an ESL qualification and 1.8 per cent were studying for an ESL qualification.

Figure 9 provides a regional breakdown of teachers and their level of ESL qualification working in ESL programs in secondary schools. Unlike the situation in primary schools, teachers working in ESL programs in metropolitan regions were more likely to be ESL qualified than their primary counterparts.

Figure 9: Secondary teachers with ESL qualifications or currently undertaking ESL qualifications teaching in ESL programs, government schools, Victoria, 2005



n = the number of teachers working in secondary ESL programs Source: ESL Survey 2005

ESL student types

The 2005 ESL survey requested information on the types of ESL students in ESL programs based on length of time in Australia and previous educational background. Table 9 provides a description of the student types. It shows the percentage of students in each of the student types for both primary and secondary programs.

The survey indicated that there had been significant increases in some student groups compared to the previous year. (See percentage change from 2004 in brackets)

Table 9: Types of students in ESL programs, government schools, Victoria, 2005

Student type	Primary	Secondary	Overall
	(Per cent)	(Per cent)	(Per cent)
Students in ESL programs who have been in Australia less than two years and started school in Australia with about the same amount of schooling in their first language as their peers had in English	17.4% (+4.2%) ¹	33.3% (+3.1%)	22.0% (+4.7)%
Students in ESL programs who have been in Australia less than two years and started school in Australia at or after normal commencement age with minimal, severely interrupted or no previous formal schooling in any country	8.7% (+3.6%)	10.6% (+1.8%)	9.3% (+3.3%)
Students in ESL programs who have been in Australia more than two years and enrolled in an Australian school less than seven years	73.9% (-7.8%)	56.2% (-4.8%)	68.7% (-8.0%)

¹Percentages in brackets indicate the increase or decrease on 2004 figures.

Source: ESL Survey 2005

Multicultural education aides

In 2005, more than \$8.8 million was allocated to government schools for the employment of multicultural education aides to assist with communication between the school and parents of students from language backgrounds other than English. They also assist students in the classroom or on a one-to-one basis. The language backgrounds of multicultural education aides reflect the diversity of the student population.

Table 10 indicates that a total of 237.1 EFT multicultural education aide positions were funded in 243 schools in 2005. The majority of multicultural education aides were located in the metropolitan regions. See Appendix 10 for a listing of all schools receiving multicultural education aide funding in 2005.

Region	Number of schools receiving multicultural education aide funding	EFT positions
WMR	48	51.7
NMR	73	65.2
EMR	47	43.5
SMR	52	61.0
BSW	7	5.4
GMP	2	1.0
LMR	5	2.1
HME	6	5.2
GIP	3	2.0
Total	243	237.1

Table 10: Mu	ilticultural educatio	n aides by region,	government schools,	Victoria, 2005
--------------	-----------------------	--------------------	---------------------	----------------

Source: Department of Education & Training 2005

The distribution of multicultural education aides by school type is shown in Table 11.

Table 11:Multicultural education aides by school type, government schools,
Victoria, 2005

School type	Number of schools receiving multicultural aide funding	EFT positions
Primary schools	156	103
Primary-secondary schools	5	4.9
Secondary colleges	68	99.2
English language schools/centres ¹	11	28
Special schools	3	2
Total	243	237.1

¹ Includes the Geelong English Language Program and the Shepparton New Arrivals Program Source: Department of Education & Training 2005

Support for parents and schools

Interpreting and translating services

Schools with students and families from language backgrounds other than English need to ensure that information relating to school programs and student progress is made available to parents in their first language. To facilitate this, the Department provides schools with access to qualified/accredited interpreters, in line with Victorian government policy to help Victorians from culturally and linguistically diverse communities deal with government departments and agencies. All schools have been provided with the guidelines and booking forms. Advice on working with interpreters and organising translations, as well as current guidelines and booking forms, are available on the ESL website at <www.sofweb.vic.edu.au/lem/esl/einter.htm>.

See Appendix 11 for a summary listing of all interpreting and translating assignments by language.

On-site interpreting services

Interpreters are available to schools to assist with:

- Student enrolments
- Parent-teacher interviews
- Information dissemination about specific school programs
- Individual student issues relating to discipline or welfare, or to assist with an educational assessment.

Training sessions are also available to schools on a fee-for-service basis.

In 2005, a total of 3,095 on-site interpreting engagements in 67 languages were provided to schools.

Telephone interpreting service

A telephone interpreting service is also available for use by schools. This service can be prebooked or provided on demand.

In 2005, a total of 554 telephone interpreting engagements were provided to schools in 50 languages.

Translating services

Translating services are available to schools for the following categories of communication. A word limit is set for each category.

- Key items for newsletters: 500 words
- Notices to parents: 150 words
- Information on program/activity: 250 words.

In 2005, 90 documents were translated into 35 languages for schools.

Multilingual notices

Twenty-three commonly used notices have been translated into 21 languages and are available on the ESL web page <www.sofweb.vic.edu.au/lem/esl/multi.htm>. They include notices for parent-teacher meetings, school excursions and camps, fees and levies, Education Maintenance Allowance, preparatory year intakes and medical and health matters. Other translated material for parents is available at <www.sofweb.vic.edu.au/lem/esl/transmat.htm>.

Professional development

In 2005, several professional development opportunities were offered to support teachers of ESL learners.

ESL workshops

A professional learning day focused on ESL students with severely disrupted schooling, and entitled 'Support for ESL students: ESL Policy, Programs and Classroom Strategies' was held at the Languages and Multicultural Education Resource Centre. It included workshops and a panel discussion. The day provided an opportunity for sharing ideas, exploring options and discussing issues that support good decision making. The program included separate workshops for primary and secondary contexts. Fifty -six classroom teachers attended and evaluations received were positive.

Workshops were also presented regularly through regional ESL networks. The focus of these was the Victorian Essential Learning Standards and the ESL standards.

Liaison with regions

Consultation between Regional and Central staff continued to provide a coordinated approach to ESL professional learning.

ESL in the Mainstream

ESL in the Mainstream is a professional development course for ESL and mainstream classroom teachers. Support for regions and schools to run these courses included the provision of updated guidelines and a tutor list. All expressions of interest were forwarded to the appropriate regions. 30 sets of participant materials were purchased and made available to groups participating in the courses.

Advice and resources

ESL project officers provided advice and assistance to teachers in the implementation of policies and programs to support ESL learners, and in the selection and use of text-based and web-based resources.

Appendices

Appendix 1: ESL publications

Key publications

ESL Companion to the Victorian Essential Learning Standards (VCAA, available at http://vels.vcaa.vic.edu.au/support/esl/esl.html)

ESL Companion to the English Curriculum and Standards Framework II (VCAA)

Teacher Support Material available on *curriculum@work* <www.eduweb.vic.gov.au/curriculumatwork/Index.htm>

- ESL Stage A1: Teacher Support Material for lower primary new arrivals, Years P-2
- ESL Stages B1 and BL: Teacher Support Material for primary new arrivals, Years 3–6
- ESL Stages A2, B2 and B3: Teacher Support Material for primary post-new arrivals, Years P–6
- ESL Stages S1 and S2: Teacher Support Material for secondary new arrivals, Years 7–10
- ESL Stages S3 and S4: Teacher Support Material for secondary post-new arrivals, Years 7–10

Other publications

Beginning ESL: Support material for primary new arrivals

Beginning ESL – Secondary: Support material for teachers of secondary new arrivals PDF format is available at <www.sofweb.vic.edu.au/lem/esl/ebegin2.htm>

ESL learners in the middle years: Strategies for the mainstream classroom (video) Support materials are available at <www.sofweb.vic.edu.au/lem/esl/mystrats.htm>

ESL Students in the Early Years: A multimedia resource for teachers of ESL students in the early years (P-2) (CD-ROM)

ESL Study Guide Text Response: Literature

First Language Assessment Tasks (Arabic, Khmer, Somali and Vietnamese)

Language games for ESL students – classroom activities for students learning English as a second language

Moving in new directions: Literacy strategies for ESL learners with disrupted schooling (video) Support materials are available at <www.sofweb.vic.edu.au/lem/esl/esl_lit.htm>

No English: Don't panic

No English 2: Questions and answers

Not a Matter of Choice: Information about refugees for schools and teachers (video)

Talking in Tune: A guide to working with interpreters in schools (video)

The Journey: Teachers' Guide to the Long Room at the Immigration Museum

Where's English?: An interactive multimedia resource for students at the beginning stages of learning English as a second language

Word Study for New arrivals: Practical word-study materials for teachers of primary and secondary ESL students, beginning their English language learning

See <www.sofweb.vic.edu.au/lem/esl/ecurri.htm> for further information about these publications.

Appendix 2: ESL newly arrived students by country of birth and region, government schools, Victoria, 2005

Country of birth	Total	WMR	NMR	EMR	SMR	BSW	GMP	LMR	HME	GIP
Afghanistan	214	-	3	6	198	1	-	5	1	-
Albania	7	-	4	-	-	-	-	-	3	-
Argentina	15	1	-	3	6	-	-	-	1	4
Australia	41	8	9	4	14	1	2	-	3	-
Azerbaijan	5	-	1	-	2	-	2	-	-	-
Bangladesh	13	1	1	2	5	2	-	1	1	-
Belarus	1	-	-	-	1	-	-	-	-	-
Belgium	3	-	-	-	3	-	-	-	-	-
Bhutan	1	1	-	-	-	-	-	-	-	-
Bosnia and Herzegovina	7	-	-	2	5	-	-	-	-	-
Botswana	1	-	-	-	1	-	-	-	-	-
Brazil	11	-	2	4	4	1	-	-	-	-
Brunei Darussalam	2	-	-	2	-	-	-	-	-	-
Bulgaria	2	1	-	-	1	-	-	-	-	-
Burma (Myanmar)	37	19	1	16	1	-	-	-	-	-
Burundi	15	7	4	-	4	-	-	-	-	-
Cambodia	64	7	-	1	52	2	-	2	-	-
Canada	11	2	1	5	2	1	-	-	-	-
Chile	10	3	-	3	4	-	-	-	-	-
China	461	41	104	170	131	5	3	2	3	2
Colombia	6	2	-	1	3	-	-	-	-	-
Congo	2	1	1	-	-	-	-	-	-	-
Congo, Democratic Republic of	2	2	-	-	-	-	-	-	-	-
Cook Islands	9	-	-	-	9	-	-	-	-	-
Côte d'Ivoire	10	3	6	1	-	-	-	-	-	-
Cuba	1	-	-	-	1	-	-	-	-	-
Cyprus	3	3	-	-	-	-	-	-	-	-
Czech Republic	1	-	1	-	-	-	-	-	-	-
Denmark	14	-	3	3	5	3	-	-	-	-
East Timor	2	1	-	-	1	-	-	-	-	-
Egypt	25	5	4	11	2	2	1	-	-	-
El Salvador	3	2	-	1	-	-	-	-	-	-
England	4	-	2	1	1	-	-	-	-	-
Eritrea	14	8	5	-	1	-	-	-	-	-
Ethiopia	65	35	5	8	14	2	-	1	-	-
Fiji	34	4	8	4	15	2	-	1	-	-
Finland	6	-	1	1	1	-	-	3	-	-
France	24	4	-	2	16	1	1	-	-	-
Germany	37	6	6	11	10	2	2	-	-	-
Ghana	5	-	5	-	-	-	-	-	-	-
Greece	16	2	6	2	4	-	-	-	2	-
Guinea	11	3	2	-	5	1	-	-	-	-
Hong Kong	55	2	5	34	10	3	-	-	-	1

Country of birth	Total	WMR	NMR	EMR	SMR	BSW	GMP	LMR	HME	GIP
Hungary	2	1	-	-	1	-	-	-	-	-
India	249	33	41	89	77	2	-	3	2	2
Indonesia	57	7	18	24	8	-	-	-	-	-
Iran	46	4	8	16	11	6	-	1	-	-
Iraq	106	3	77	3	4	-	-	3	16	-
Ireland	1	-	-	1	-	-	-	-	-	-
Israel	19	-	-	-	19	-	-	-	-	-
Italy	19	4	5	2	5	2	-	-	1	-
Japan	49	6	5	23	12	-	-	1	2	-
Jordan	5	1	3	1	-	-	-	-	-	-
Kazakhstan	3	-	-	-	3	-	-	-	-	-
Kenya	74	30	8	15	20	-	1	-	-	-
Korea	105	4	6	64	31	-	-	-	-	-
Korea, Democratic People's Republic of (North)	2	-	-	-	2	-	-	-	-	-
Kuwait	7	-	6	1	-	-	-	-	-	-
Laos	2	-	2	-	-	-	-	-	-	-
Latvia	2	-	-	-	2	-	-	-	-	-
Lebanon	25	9	8	4	4	-	-	-	-	-
Lesotho	1	-	-	1	-	-	-	-	-	-
Liberia	51	10	15	1	22	3	-	-	-	-
Libya	2	-	2	-	-	-	-	-	-	-
Macau	3	-	-	3	-	-	-	-	-	-
Macedonia (FYROM)	20	5	6	-	3	2	-	-	4	-
Malawi	1	-	1	-	-	-	-	-	-	-
Malaysia	113	11	14	69	9	-	-	1	7	2
Maldives	1	-	-	-	1	-	-	-	-	-
Malta	9	7	2	-	-	-	-	-	-	-
Mauritius	20	-	2	2	16	-	-	-	-	-
Moldova	2	-	-	2	-	-	-	-	-	-
Mongolia	8	6	1	-	1	-	-	-	-	-
Morocco	3	-	2	1	-	-	-	-	-	-
Namibia	1	-	-	1	-	-	-	-	-	-
Nepal	13	-	5	6	-	-	-	-	-	2
Netherlands	9	-	2	4	2	-	-	1	-	-
New Zealand	292	57	75	27	104	1	-	18	10	-
Nigeria	3	-	3	-	-	-	-	-	-	-
Norway	7	2	1	-	4	-	-	-	-	-
Oman	3	1	1	1	-	-	-	-	-	-
Pakistan	65	19	17	3	17	-	2	1	6	-
Papua New Guinea	18	6	4	4	2	-	2	-	-	-
Peru	8	-	-	-	6	-	-	-	2	-
Philippines	162	54	33	17	44	9	-	1	2	2
Poland	7	2	-	1	4	-	-	-	-	-
Portugal	3	-	-	-	3	-	-	-	-	-
Romania	12	2	1	1	6	2	-	-	-	-
Russian Federation	41	5	2	7	23	3	1	-	-	-
Rwanda	6	1	5	-	-	-	-	-	-	-
Samoa	28	9	9	-	8	-	-	1	1	-

Country of birth	Total	WMR	NMR	EMR	SMR	BSW	GMP	LMR	HME	GIP
Samoa, American	1	1	-	-	-	-	-	-	-	-
Saudi Arabia	18	5	10	2	1	-	-	-	-	-
Scotland	1	1	-	-	-	-	-	-	-	-
Seychelles	1	-	-	-	1	-	-	-	-	-
Sierra Leone	9	-	4	-	5	-	-	-	-	-
Singapore	46	8	3	27	-	5	-	2	-	1
Somalia	46	11	31	-	4	-	-	-	-	-
South Africa	36	6	3	10	8	2	1	3	2	1
Spain	6	-	3	1	-	2	-	-	-	-
Sri Lanka	121	13	24	30	51	-	1	-	2	-
Sudan	681	279	71	40	276	12	3	-	-	-
Swaziland	1	1	-	-	-	-	-	-	-	-
Sweden	14	2	-	5	6	1	-	-	-	-
Switzerland	4	-	3	-	1	-	-	-	-	-
Syria	9	-	8	-	-	-	-	-	1	-
Taiwan	33	7	1	23	2	-	-	-	-	-
Tanzania	22	10	8	-	4	-	-	-	-	-
Thailand	58	18	14	10	10	1	-	1	1	3
Tonga	3	-	2	-	-	-	-	1	-	-
Turkey	38	2	28	-	4	2	-	2	-	-
UAE	6	-	-	3	3	-	-	-	-	-
Uganda	13	6	-	4	3	-	-	-	-	-
UK	7	1	1	4	1	-	-	-	-	-
Ukraine	17	2	4	-	10	1	-	-	-	-
Uruguay	2	-	-	-	2	-	-	-	-	-
USA	18	1	1	12	2	-	-	2	-	-
Uzbekistan	2	-	-	1	1	-	-	-	-	-
Venezuela	3	-	-	2	1	-	-	-	-	-
Vietnam	116	49	24	11	31	-	-	1	-	-
Wales	1	-	-	1	-	-	-	-	-	-
Yemen	1	1	-	-	-	-	-	-	-	-
Yugoslavia (FRY)	22	9	2	3	8	-	-	-	-	-
Zimbabwe	11	-	1	2	5	-	2	-	-	1
Total	4,322	906	826	883	1,446	85	24	58	73	21

Source: New Arrivals Data Collection 2005

Appendix 3: ESL newly arrived students by eligibility and region, government schools, Victoria, 2005

Eligibility	Total	WMR	NMR	EMR	SMR	BSW	GMP	LMR	HME	GIP
Eligible	2,949	681	517	609	1,005	44	12	23	45	13
Temporary	1,373	225	309	274	441	41	12	35	28	8
Total	4,322	906	826	883	1,446	85	24	58	73	21

Source: New Arrivals Data Collection 2005

See p. 14 for eligibility criteria

Appendix 4: ESL newly arrived students by language and region, government schools, Victoria, 2005

Language	Total	WMR	NMR	EMR	SMR	BSW	GMP	LMR	HME	GIP
Acholi	7	3	-	-	4	-	-	-	-	-
Afghan/Pashto/										
Pushto	37	-	1	-	36	-	-	-	-	-
Afrikaans	21	1	-	9	4	2	-	3	2	-
Akan	5	-	5	-	-	-	-	-	-	-
Albanian	16	1	4	-	3	-	-	-	8	-
Amharic	50	42	5	-	2	-	-	1	-	-
Arabic	389	65	105	35	148	9	4	4	19	-
Armenian	4	-	-	3	1	-	-	-	-	-
Asante	1	1	-	-	-	-	-	-	-	-
Assyrian/Chaldean	59	2	57	-	-	-	-	-	-	-
Bengali	19	1	1	6	6	2	-	1	1	1
Bisaya	3	-	-	-	1	-	-	-	-	2
Bosnian	12	4	-	2	5	1	-	-	-	-
Bulgarian	3	1	-	1	1	-	-	-	-	-
Burmese	24	12	1	9	2	-	-	-	-	-
Cantonese	119	18	16	55	26	3	-	1	-	-
Catalan	3	-	-	1	-	2	-	-	-	-
Cebuano	4	-	3	-	-	-	-	-	1	-
Cook Island, Maori	19	-	-	-	17	-	-	2	-	-
Croatian	1	-	-	-	-	-	1	-	-	-
Czech	2	-	1	-	1	-	-	-	-	-
Danish	15	-	3	3	5	3	-	-	-	1
Dutch	9	-	2	4	2	-	-	1	-	-
Estonian	1	-	1	-	-	-	-	-	-	-
Farsi/Persian/Dari	235	3	9	23	188	6	-	5	1	-
Fijian	2	-	-	1	-	-	-	1	-	-
Finnish	6	-	-	2	1	-	-	3	-	-
French	64	7	10	8	36	2	1	-	-	-
Gaelic	2	1	-	1	-	-	-	-	-	-
German	35	3	4	10	11	2	3	2	-	-
Greek	18	4	6	2	6	-	-	-	-	-
Gujarati	25	3	5	11	5	-	1	-	-	-
Hakka	3	2	-	-	1	-	-	-	-	-
Hebrew	19	-	-	1	18	-	-	-	-	-
Hindi	134	18	25	45	40	3	-	2	1	-

Language	Total	WMR	NMR	EMR	SMR	BSW	GMP	LMR	HME	GIP
Hmong	8	-	8	-	-	-	-	-	-	-
Hokkien	14	3	-	11	-	-	-	-	-	-
Hungarian	2	1	-	-	1	-	-	-	-	-
llokano	1	-	1	-	-	-	-	-	-	-
Indonesian	56	7	16	24	9	-	-	-	-	-
Italian	19	6	5	2	3	2	-	-	1	-
Japanese	41	6	5	16	11	-	-	1	2	-
Kannada	11	2	-	2	7	-	-	-	-	-
Khmer	73	7	-	1	61	2	-	2	-	-
Konkani	4	1		1	2	-	-	-	-	-
Korean	112	4	6	69	33	-	-	-	-	-
Kurdish	2	-	2	-	-	-	-	-	-	-
Laotian	2	-	-	-	2	-	-	-	-	-
Macedonian	16	4	6	-	3	2	-	-	1	-
Malay	37	3	9	10	2	2	-	2	7	2
Malayalam	31	3	7	13	7	-	-	-	-	1
Maltese	9	7	2	-	-	-	-	-	-	-
Mandarin	384	29	79	181	83	5	3	1	2	1
Maori	39	12	10	6	8	1	-	2	-	-
Marathi	9	-	1	4	3	-	-	1	-	-
Mauritian Creole	1	-	-	-	1	-	-	-	-	-
Motu	1	-	-	1	-	-	-	-	-	-
Nepali	14	-	5	7	-	-	-	-	-	2
Niue	4	-	-	I	4	-	-	-	-	I
Norwegian	4	-	-	-	4	-	-	-	-	-
Oromo	14	8	-	3	3	-	-	-	-	-
Other African	571	252	72	43	192	11	1	-	-	-
Other Burman	23	15	-	8	-	-	-	-	-	-
Other Chinese	178	14	24	90	44	-	-	2	1	3
Other Dravidian	2	-	2	-	-	-	-	-	-	-
Other Indo-Aryan	2	-	-	-	2	-	-	-	-	-
Other Iranic	3	1	-	1	-	1	-	-	-	-
Other Middle Eastern/ North African	2	-	-	-	2	-	-	-	-	-
Other Oceanic Austronesian	3	-	-	-	3	-	-	-	-	-
Other Southern European	1	-	-	1	-	-	-	-	-	-
Other Turkish/ Central Asian	10	6	2	1	1	-	-	-	-	-
Papuan Languages	2	2	-	-	-	-	-	-	-	-

Language	Total	WMR	NMR	EMR	SMR	BSW	GMP	LMR	HME	GIP
Polish	7	2	-	1	4	-	-	-	-	-
Portuguese	13	-	2	3	7	1	-	-	-	-
Punjabi	25	5	1	9	7	-	-	-	3	-
Romanian	16	4	1	3	6	2	-	-	-	-
Russian	66	7	2	8	43	3	3	-	-	-
Samoan	169	30	52	-	75	-	-	5	7	-
Serbian	20	9	2	3	6	-	-	-	-	-
Shona	9	1	1	1	4	-	2	-	-	-
Sindhi	1	-	1	-	-	-	-	-	-	-
Sinhalese	119	13	24	32	47	-	1	-	2	-
Somali	77	30	41	-	6	-	-	-	-	-
Spanish	56	7	4	13	24	-	-	-	4	4
Swahili	43	13	18	2	10	-	-	-	-	-
Swedish	13	2	-	4	6	1	-	-	-	-
Tagalog	164	57	32	19	44	10	-	1	1	-
Tamil	50	9	5	11	21	3	-	-	-	1
Telugu	29	4	4	10	11	-	-	-	-	-
Thai	42	9	8	11	8	1	-	1	1	3
Tigrinya	33	27	4	-	2	-	-	-	-	-
Tok Pisin	18	5	6	3	2	-	2	-	-	-
Tongan	33	14	7	-	-	-	-	10	2	-
Turkish	47	3	33	3	4	2	-	2	-	-
Ukrainian	4	-	2	-	1	1	-	-	-	-
Urdu	71	20	24	7	11	-	2	1	6	-
Vietnamese	121	50	22	11	37	-	-	1	-	-
Wu	1	-	-	1	-	-	-	-	-	-
Yoruba	3	-	3	-	-	-	-	-	-	-
Zulu	1	-	1	-	-	-	-	-	-	-
Total	4,322	906	826	882	1,447	85	24	58	73	21

Source: New Arrivals Data Collection 2005

Appendix 5: English language schools and centres, Victoria, 2005

English language school/centre (region)	Principal/ coordinator	Telephone number	Fax number	Address	P/S ¹
English languag	e schools				
Blackburn (EMR)	Robert Colla	(03) 9803 4022	(03) 9802 4806	120 Eley Road Burwood East 3151	P, S
Collingwood (NMR)	Laima Novackis	(03) 9419 7633	(03) 9419 0698	19 Cambridge Street Collingwood 3066	P, S
Noble Park (SMR)	Enza Calabro	(03) 9546 9578	(03) 9558 5683	21–35 Thomas Street Noble Park 3174	P, S
Western (WMR)	Yolette De Zilwa	(03) 9311 9325	(03) 9312 5410	46 South Road Braybrook 3019	P, S
Primary English	language centre				
Springvale (SMR)	Mark Melican	(03) 9548 3496	(03) 9546 9694	355A Springvale Road Springvale 3171	Р
Secondary Engli	sh language cent	tres			
Broadmeadows (NMR)	Christine Pipka	(03) 9309 1488	(03) 9302 1336	Belfast Street Broadmeadows 3047	S
Brunswick (NMR)	Paul Hoban Toula Arkoudis ²	(03) 9380 6889	(03) 9381 2756	47 Dawson Street Brunswick 3056	S
Glen Eira (SMR)	Kamal Monsour	(03) 9572 5877	(03) 9571 0079	76 Booran Road Caulfield 3162	S
Westall (SMR)	Eva Kesidis	(03) 9546 1732	(03) 9547 5785	Rosebank Avenue Clayton South 3169	S
Non-metropolita	n programs				
Geelong (BSW)	Peter Macer 0419 870 439	(03) 5278 3548	(03) 5278 4418	Barton Street Bell Park 3215	P, S
Shepparton (GNE)	Alan McLean	(03) 5821 4322	(03) 5821 5595	31–71 Hawdon Street Shepparton 3630	P, S

¹ Primary (P), Secondary (S) ² Change of coordinator during the year

Appendix 6: Location of intensive outposting and visiting outposting programs, government schools, Victoria, 2005

Intensive	outposting program	Term 1	Term 2	Term 3	Term 4
Collingwoo	d English Language School				
5186	Bethal Primary School				
6240	Merrilands Primary School				
2837	Moreland Primary School				
4764	Preston North East Primary School				
3960	Reservoir Primary School				
4993	Upfield Primary School				
631	Thomastown Primary School				
Noble Park	English Language School				
1403	Dandenong Primary School				
4810	Dandenong South Primary School				
4217	Dandenong West Primary School				
1896	Stonnington Primary School				
2897	Carnegie Primary School				
4771	Lyndale Primary School				
5292	Coral Park Primary School				
3820	Caulfield Junior				
Western Er	nglish Language School				
2374	Kensington Primary School				
2969	St Albans Primary School				
Springvale	English Language Centre				
3703	Glen Huntly Primary School				
4723	Dandenong North Primary School				
244	Hallam Primary School				
3942	Elwood Primary School				
5130	River Gum Primary School				
Intensive o	utposting locations per term	19	21	21	20
Total intensive outposting locations81					81

Visiting o	outposting program	Term 1	Term 2	Term 3	Term 4
Blackburn					
5428	Amsleigh Park Primary School				
2163	Bayswater Primary School				
4973	Bayswater South Primary School				
2923	Blackburn Primary School				
5288	Boroondara Park Primary School				
5038	Brandon Park Primary School				
734	Clayton North Primary School				
2900	Croydon Primary School				
5454	Doncaster Gardens Primary School				
197	Doncaster Primary School				

Visiting	outposting program	Term 1	Term 2	Term 3	Term 4
5010	Glendal Primary School				
5425	Glen Waverley Primary School				
5113	Livingstone Primary School				
5009	Manchester Primary School				
5212	Milgate Primary School				
2904	Mitcham Primary School				
5059	Mooroolbark East Primary School				
1601	Oakleigh Primary School				
5000	Rowville Primary School				
1028	Scoresby Primary School				
5168	Serpell Primary School				
5004	Templestowe Heights Primary School				
4582	Wantirna South Primary School				
	od English Language School				
5186	Bethal Primary School				
5029	Broadmeadows West Primary School				
5029	Campbellfield Heights Primary School				
4833	Campbellied Heights Filmary School				
4952	Coolaroo South Primary School				
4952					
	Craigieburn Primary School				
5007	Gladstone Park Primary School				
2062	Greensborough Primary School				
4976	Lalor East Primary School				
5035	Lalor North Primary School				
5074	Lalor West Primary School				
5452	Meadowbank Primary School				
5227	Meadow Heights Primary School				
5325	Mill Park Heights Primary School				
4925	Montmorency South Primary School				
4876	Moomba Park Primary School			-	
1915	Plenty Parklands Primary School				
3960	Reservoir Primary School				
4686	Reservoir East Primary School				
4956	Ruthven Primary School				
631	Thomastown Primary School				
4999	Thomastown West Primary School				
	k English Language School		1	1	
5301	Aspendale Gardens Primary School				
5005	Ballam Park Primary School				
3899	Beaumaris Primary School	-			
1542	Brighton Primary School				
3613	Carrum Downs Primary School				
4315	Caulfield South Primary School				
5231	Chalcot Lodge Primary School				
3341	Chelsea Heights Primary School				
4712	Coatesville Primary School				
4921	Doveton North Primary School				
1464	Frankston Primary School				

Visiting	outposting program	Term 1	Term 2	Term 3	Term 4
3897	Gardenvale Primary School				
5418	Kananook Primary School				
5350	Kilberry Valley Primary School				
2950	Mentone Primary School				
846	Mordialloc Primary School				
5205	Mossgiel Park Primary School				
3449	Murrumbeena Primary School				
4780	Overport Primary School				
267	Sandringham Primary School				
4429	Sandringham East Primary School				
5235	Southern Cross Primary School				
5294	Thomas Mitchell Primary School				
4778	Valkstone Primary School				
Western	English Language School			1	1
5287	Altona Green Primary School				
5172	Altona Meadows Primary School				
4931	Altona North Primary School				
4812	Avondale Primary School				
5486	Boardwalk Primary School				
5312	Cambridge Primary School				
5102	Calder Rise Primary School				
5084	Deer Park North Primary School				
5032	Deer Park West Primary School				
4015	Essendon North Primary School				
483	Essendon Primary School				
5187	Glen Orden Primary School				
5152	Iramoo Primary School				
4877	Keilor Heights Primary School				
2857	Laverton Primary School				
5297	Mackellar Primary School				
5091	Manorvale Primary School				
4969	Milleara Primary School				
5336	Monmia Primary School				
5002	Mossfiel Primary School				
3559	Sydenham-Hillside Primary School				
5258	Taylors Lakes Primary School				
8783	The Grange P-12 College				
649	Werribee Primary School				
5049	Woodville Primary School				
Springva	le English Language Centre				
2048	Brighton Beach Primary School				
4366	McKinnon Primary School				
4778	Valkstone Primary School				
Visiting	outposting locations per term	50	59	59	55
Total vis	iting outposting locations				223

Appendix 7: ESL index funding levels, government schools, Victoria, 2005

Sector	Level	Level Description	Weighting
Primary	1	In year Prep	1.0
	2	2 – 5 years in Australian school Years 1-6	2.00
	3	< 2 years in Australian school Years 1 – 6	4.00
Secondary	4	2 – 5 years in Australian school Years 7 – 12	5.09
	5	< 2 years in Australian school Years 7 – 12	7.64

The following table shows index levels and level descriptions:

For 2005, an additional indicator, student family occupation density, has been utilized to target funding more equitably. The use of this indicator reflects the high correlation between student outcomes and family occupation. The process involves the application of a weighted index to raw data.

The table below shows the weightings applied to schools which have differing densities of Student Family Occupations:

Level	Description	Weighting
1	SFO density less than 40%	0.6
2	SFO density from 40 to 50%	1.0
3	SFO density 50% and above	1.4

The combined effect of the above tables results in the following allocation matrix:

Sector	Level Level Description	Lovel Description	Weighting	SFO Weighting			
Sector	Levei	Level Description	weighting	0.6	1.0	1.4	
Primary	1	In year Prep	1.0	\$171.00	\$285.00	\$399.00	
	2	2 – 5 years in Australian school Years 1- 6	2.00	\$342.00	\$570.00	\$798.00	
	3	< 2 years in Australian school Years 1 – 6	4.00	\$684.00	\$1,140.00	\$1,596.00	
Secondary	4	2 – 5 years in Australian school Years 7 – 12	5.09	\$870.39	\$1,450.65	\$2,030.91	
	5	< 2 years in Australian school Years 7 – 12	7.64	\$1,306.44	\$2,177.40	\$3,048.36	

A school is required to reach a threshold before funding will apply. The thresholds are:

- \$11,500 for primary schools
- \$24,300 for secondary schools.

Appendix 8: Government primary schools receiving ESL index funding, Victoria, 2005

Western	Metropolitan Region
4220	Aberfeldie Primary School
4220 5179	•
	Albanvale Primary School
4855	Albion North Primary School
4265	Albion Primary School
5408	Altona Gate Primary School
5287	Altona Green Primary School
5172	Altona Meadows Primary School
4931	Altona North Primary School
3923	Altona Primary School
4862	Altona West Primary School
4848	Ardeer Primary School
5064	Ardeer South Primary School
2608	Ascot Vale Primary School
4025	Ascot Vale West Primary School
4812	Avondale Primary School
5254	Bellbridge Primary School
5486	Boardwalk Primary School
1102	Braybrook Primary School
5102	Calder Rise Primary School
5312	Cambridge Primary School
2605	Carlton Gardens Primary School
4980	Carlton Primary School
5483	Caroline Springs College
5068	Debney Meadows Primary School
5084	Deer Park North Primary School
1434	Deer Park Primary School
5032	Deer Park West Primary School
5315	Derrimut Heath Primary School
5450	Dinjerra Primary School
4805	Eastona Park Primary School
4015	Essendon North Primary School
1912	Footscray City Primary School
4160	Footscray North Primary School
253	Footscray Primary School
3890	Footscray West Primary School
4914	Glen Devon Primary School
5187	Glen Orden Primary School
5050	Glengala/Sunshine West Primary School
4665	Hobsons Bay Primary School
5152	Iramoo Primary School
5242	Keilor Downs Primary School
4877	Keilor Heights Primary School
5030	Keilor Park Primary School
2374	Kensington Primary School
5236	Kings Park Primary School
3988	Kingsville Primary School
5374	Laverton Plains Primary School
2857	Laverton Primary School
	-

5297	Mackellar Primary School
3717	Melton South Primary School
5036	Melton West Primary School
4969	Milleara Primary School
5336	Monmia Primary School
5002	Mossfiel Primary School
5139	Movelle Primary School
113	Newport Lakes Primary School
5410	Niddrie Primary School
1402	North Melbourne Primary School
5337	Seabrook Primary School
583	South Yarra Primary School
4741	St Albans East Primary School
4948	St Albans Heights Primary School
5118	St Albans Meadows Primary School
4811	St Albans North Primary School
2969	St Albans Primary School
4945	St Albans South Primary School
5047	Stevensville Primary School
4612	Strathmore Primary School
4645	Sunshine East Primary School
4744	Sunshine Heights Primary School
4745	Sunshine North Primary School
3113	Sunshine Primary School
4818	Sunvale Primary School
3559	Sydenham - Hillside Primary School
5258	Taylors Lakes Primary School
8783	The Grange P-12 College
5343	Thomas Chirnside Primary School
4852	Tullamarine Primary School
4788	Wembley Primary School
649	Werribee Primary School
5365	Westgrove Primary School
5049	Woodville Primary School
2832	Yarraville West Primary School

Northern Metropolitan Region 1886 Abbotsford Primary School 4309 **Bell Primary School** 5453 Belle Vue Park Primary School 4656 **Bellfield Primary School** 5186 **Bethal Primary School Broadmeadows Primary School** 4875 Broadmeadows West Primary School 5029 3585 Brunswick North Primary School 4399 Brunswick North West Primary School 4304 Brunswick South West Primary School 4917 **Burbank Primary School** 5034 Campbellfield Heights Primary School 4833 **Campmeadows Primary School** 1360 Clifton Hill Primary School 4543 Coburg North Primary School 484 Coburg Primary School 3941 **Coburg West Primary School** 6212 Collingwood College 4952 Coolaroo South Primary School 4770 Craigieburn Primary School 5243 Craigieburn South Primary School 4933 **Dallas North Primary School** 4900 **Dallas Primary School** 1477 Epping Primary School 3590 Fawkner Primary School 5244 Findon Primary School 1490 Fitzroy North Primary School 450 Fitzroy Primary School 5007 **Gladstone Park Primary School** 5093 **Gladstone Views Primary School** 4782 **Glenroy North Primary School** 3118 Glenroy Primary School 4809 **Glenroy West Primary School** 5128 Greenbrook Primary School 890 Greenvale Primary School 4944 Greenwood Primary School 4267 Haig Street Primary School 294 Heidelberg Primary School 2436 **Ivanhoe Primary School** 4839 Jacana Primary School 4739 Keon Park Primary School 4845 **Kingsbury Primary School** Lalor East Primary School 4976 5035 Lalor North Primary School 5003 Lalor Park Primary School 4709 Lalor Primary School 5074 Lalor West Primary School 6242 Macleod College 5227 Meadow Heights Primary School 5452 Meadowbank Primary School 5098 Meadowfair North Primary School 5286 Meadowglen Primary School

6240 Merrilands College 5325 Mill Park Heights Primary School 5160 Mill Park Primary School 4876 Moomba Park Primary School 2837 Moreland Primary School 4646 Newlands Primary School **Olympic Village Primary School** 5411 4731 Pascoe Vale North Primary School 3081 Pascoe Vale Primary School 3806 Penders Grove Primary School 1915 Plenty Parklands Primary School 4316 Preston East Primary School 4764 Preston North East Primary School 1494 Preston Primary School 824 Preston South Primary School 3885 Preston West Primary School 2955 Princes Hill Primary School 4686 Reservoir East Primary School 3960 Reservoir Primary School 4711 Reservoir West Primary School 5044 **Richmond West Primary School** 4568 Rosanna Primary School 5443 Roxburgh Homestead Primary 5485 Roxburgh Park Primary School **Ruthven Primary School** 4956 4827 Thomastown East Primary School 5134 Thomastown Meadows Primary 631 Thomastown Primary School Thomastown West Primary School 4999 3889 **Thornbury Primary School** 4993 **Upfield Primary School** 3139 Wales Street Primary School 4158 Westbreen Primary School 4177 Westgarth Primary School 5154 Westmeadows Heights Primary 982 Westmeadows Primary School 5342 Willmott Park Primary School 5271 Yarra Primary School

Eastern Metropolitan Region 5427 Albany Rise Primary School 5428 Amsleigh Park Primary School 4317 Ashburton Primary School 2948 Auburn Primary School 4638 Balwyn North Primary School 1026 Balwyn Primary School Bayswater North Primary School 4143 2163 **Bayswater Primary School** 4973 **Bayswater South Primary School** 4813 **Beverley Hills Primary School** 2923 Blackburn Primary School 5288 Boroondara Park Primary School 4717 Box Hill North Primary School Brandon Park Primary School 5038 454 Burwood East Primary School 4932 **Burwood Heights Primary School** 5426 Carrington Primary School 734 **Clayton North Primary School** 4747 **Clayton Primary School** 4840 Clayton West Primary School 3680 **Deepdene Primary School** 5454 **Doncaster Gardens Primary School** 197 **Doncaster Primary School** 4903 Essex Heights Primary School 5425 Glen Waverley Primary School 5436 Glen Waverley South Primary School 5010 **Glendal Primary School** 1508 **Glenferrie Primary School** 5478 Great Ryrie Primary School 4694 **Greythorn Primary School** 4055 Hartwell Primary School 5345 Heany Park Primary School 4986 Highvale Primary School 4716 Huntingdale Primary School 5176 Jells Park Primary School 5295 Karoo Primary School 4816 Kerrimuir Primary School 1075 Kew Primary School 5234 Knox Gardens Primary School 4863 Laburnum Primary School 5113 Livingstone Primary School 4940 Manningham Park Primary School 5212 Milgate Primary School 2904 Mitcham Primary School 4951 Monash Primary School 3943 Mont Albert Primary School 4808 Mt Pleasant Road Nunawading Primary School 4923 Mount View Primary School 5430 Mount Waverley North Primary School 3432 Mount Waverley Primary School 2172 **Mulgrave Primary School** 4190 Nunawading Primary School

- 1601 Oakleigh Primary School
- 4823 Oakleigh South Primary School
- 4715 Old Orchard Primary School
- 5285 Orchard Grove Primary School
- 5281 Park Ridge Primary School
- 5416 Parkhill Primary School
- 4881 Parkmore Primary School
- 4874 Pinewood Primary School
- 5431 Rangeview Primary School
- 5131 Regency Park Primary School
- 5419 Roberts McCubbin Primary School
- 5000 Rowville Primary School
- 1028 Scoresby Primary School
- 5168 Serpell Primary School
- 4832 Sussex Heights Primary School
- 4924 Syndal South Primary School
- 5004 Templestowe Heights Primary School
- 5129 Templestowe Park Primary School
- 4985 Templestowe Valley Primary School
- 5196 Templeton Primary School
- 1022 Vermont Primary School
- 4582 Wantirna South Primary School
- 3841 Wattle Park Primary School
- 5012 Wattle View Primary School
- 5105 Waverley Meadows Primary School
- 5157 Weeden Heights Primary School
- 5094 Wheelers Hill Primary School
- 5429 Yawarra Primary School
- 5043 Aldercourt Primary School

Southern Metropolitan Region			
5301	Aspendale Gardens Primary School		
5005	Ballam Park Primary School		
4318	Bentleigh West Primary School		
5213	Berwick Lodge Primary School		
5308	Brentwood Park Primary School		
1542	Brighton Primary School		
2897	Carnegie Primary School		
3613	Carrum Downs Primary School		
5435	Carwatha College P-12		
3820	Caulfield Junior College		
4315	Caulfield South Primary School		
5231	Chalcot Lodge Primary School		
4941	Chandler Primary School		
3341	Chelsea Heights Primary School		
3729	Chelsea Primary School		
4754	Cheltenham East Primary School		
84	Cheltenham Primary School		
3336	Clarinda Primary School		
4384	Clayton South Primary School		
4712	Coatesville Primary School		
5108	Coomoora Primary School		
5292	Coral Park Primary School		
5371	Courtenay Gardens Primary School		
2068	Cranbourne Primary School		
5189	Cranbourne West Primary School		
4723	Dandenong North Primary School		
1403	Dandenong Primary School		
4810	Dandenong South Primary School		
4217	Dandenong West Primary School		
4257	Dingley Primary School		
5424	Doveton Heights Primary School		
4921	Doveton North Primary School		
4837	East Bentleigh Primary School		
3942	Elwood Primary School		
5116	Eumemmerring Primary School		
5072	Fountain Gate Primary School		
1464	Frankston Primary School		
3897	Gardenvale Primary School		
3703	Glen Huntly Primary School		
4891	Greenslopes Primary School		
244	Hallam Primary School		
4407	Hallam Valley Primary School		
4062	Hampton Park Primary School		
4730	Harrisfield Primary School		
4802	Heatherhill Primary School		
5482	Hillsmeade Primary School		
5136	James Cook Primary School		
5192	Keysborough Park Primary School		
5350	Kilberry Valley Primary School		
5422	Le Page Primary School		
4771	Lyndale Primary School		
1604	Malvern Central School		

5103 Maralinga Primary School 5293 Maramba Primary School 4366 Mckinnon Primary School 2950 Mentone Primary School 1111 Moorabbin Primary School 846 Mordialloc Primary School 5205 Mossgiel Park Primary School Murrumbeena Primary School 3449 8839 Narre Warren South P-12 College 3675 Noble Park Primary School 4856 Oakwood Park Primary School 5363 **Oatlands Primary School** Patterson Lakes Primary School 5190 2932 Port Melbourne Primary School 5232 Rangebank Primary School 5130 **River Gum Primary School** 5087 **Rosewood Downs Primary School** 5313 Rowellyn Park Primary School 5120 Silverton Primary School 5235 Southern Cross Primary School 4859 Southvale Primary School 5070 Spring Valley Primary School 5373 Springvale Heights Primary School 3507 Springvale Primary School Springvale South Primary School 5015 4966 Springvale West Primary School 1479 St Kilda Primary School 1896 Stonnington Primary School 5294 Thomas Mitchell Primary School 5479 Timbarra Primary School Tucker Road Bentleigh Primary School 4687 4778 Valkstone Primary School 5055 Wallarano Primary School 4851 Westall Primary School 4989 Wooranna Park Primary School 4807 Yarraman Park Primary School

Barwon South Western Region

- 4962 Bell Park North Primary School
- 4927 Corio South Primary School
- 5031 Corio West Primary School
- 769 Lara Lake Primary School
- 4880 Norlane West Primary School
- 4867 Rollins Primary School

Loddon Mallee Region

- 2915 Mildura Primary School
- 4389 Mildura South Primary School
- 3983 Mildura West Primary School
- 5346 Ranfurly Primary School
- 6251 Robinvale Consolidated School
- 1142 Swan Hill Primary School

Hume Region

- 4742 Bourchier Street Primary School
- 6209 Cobram Primary School
- 4657 Gowrie Street Primary School Shepparton
- 4666 St Georges Road Primary School
- 1441 Tatura Primary School
- 4943 Wilmot Road Primary School Shepparton

Appendix 9: Government secondary schools receiving ESL index funding, Victoria, 2005

funding, Victoria, 2005				
	Metropolitan Region			
7510	Altona Secondary College			
8800	Bayside Secondary College			
7645	Braybrook College			
7340	Brimbank College			
5483	Caroline Springs College			
8799	Copperfield College			
7763	Debney Park Secondary College			
7764	Deer Park Secondary College			
8806	Essendon East Keilor District College			
8836	Footscray City College			
7402	Galvin Park Secondary College			
7841	Gilmore College For Girls			
8710	Hoppers Crossing Secondary College			
7942	Kealba Secondary College			
8715	Keilor Downs Secondary College			
7988	Laverton Secondary College			
8015	Maribyrnong Secondary College			
8330	St Albans Secondary College			
8790	Sunshine College			
8787	Taylors Lakes Secondary College			
8783	The Grange P-12 College			
8405	University High School			
8465	Werribee Secondary College			
	Metropolitan Region			
8721	Banksia Secondary College			
8805	Box Forest Secondary College			
7660	Broadmeadows Secondary College			
8807	Brunswick Secondary College			
7874	Bundoora Secondary College			
6212	Collingwood College			
8705	Craigieburn Secondary College			
7825	Fawkner Secondary College			
7858	Gladstone Park Secondary College			
7061	Hillcrest Secondary College			
7980	Lakeside Secondary College			
7986	Lalor North Secondary College			
7985	Lalor Secondary College			
6242	Macleod College			
8819	Melbourne Girls College			
6240	Merrilands College			
8775	Mill Park Secondary College			
8180	Northcote High School			
7217	Peter Lalor Secondary College			
8240	Preston Girls Secondary College			
8708	Reservoir District Secondary College			
8407	Roxburgh College			
8383	Thomastown Secondary College			
	Metropolitan Region			
8743	Ashwood Secondary College			
7550	Balwyn High School			
	-			

8320

7647 Brentwood Secondary College 7680 **Camberwell High School** 7776 **Doncaster Secondary College** 7773 East Doncaster Secondary College 8724 Forest Hill College Glen Waverley Secondary College 8808 7934 Hawthorn Secondary College 7918 Highvale Secondary College 7950 Kew High School 8064 Monash Secondary College 8105 Mount Waverley Secondary College 8744 Mullauna Secondary College 8734 **Rowville Secondary College** 8801 South Oakleigh Secondary College 8823 **Templestowe College** 8420 Vermont Secondary College 8428 Wantirna College 8462 Wellington Secondary College Southern Metropolitan Region 8733 Albert Park College 7255 Bentleigh Secondary College 7650 **Brighton Secondary College** 5435 Carwatha College P-12 7712 Chandler Secondary College 7723 **Cleeland Secondary College** 8326 Coomoora Secondary College 7747 Cranbourne Secondary College 7760 Dandenong High School 8496 Eumemmerring Secondary College 7850 Frankston High School 8704 Glen Eira College Hampton Park Secondary College 8709 7903 Heatherhill Secondary College 8421 Kambrya College 8835 Karingal Park Secondary College 8000 Lyndale Secondary College 1604 Malvern Central School 8125 Mckinnon Secondary College 8025 Melbourne High School 8075 Mordialloc College 8839 Narre Warren South P-12 College Noble Park Secondary College 8813 8225 Parkdale Secondary College 8325 Springvale Secondary College 8470 Westall Secondary College **Barwon South Western Region** 7856 North Geelong Secondary College Loddon Mallee Region 7250 Chaffey Secondary College **Hume Region** 7331 Mc Guire College

Shepparton High School

Appendix 10: Government schools receiving multicultural education aide funding, Victoria, 2005

Western Metropolitan Region

4855 Albion North Primary School 5408 Altona Gate Primary School 4931 Altona North Primary School 7510 Altona Secondary College 5064 Ardeer South Primary School 8800 **Bayside Secondary College** 7645 **Braybrook College** 1102 Braybrook Primary School 4980 Carlton Primary School 8799 **Copperfield College Debney Meadows Primary School** 5068 7763 Debney Park Secondary College 5084 Deer Park North Primary School 1434 **Deer Park Primary School Dinjerra Primary School** 5450 4805 Eastona Park Primary School 8836 Footscray City College 1912 Footscray City Primary School 4160 Footscray North Primary School 253 Footscray Primary School 3890 Footscray West Primary School 7841 Gilmore College For Girls 4665 Hobsons Bay Primary School 8715 Keilor Downs Secondary College 2374 Kensington Primary School 5236 Kings Park Primary School **Kingsville Primary School** 3988 Maribyrnong Secondary College 8015 5336 Monmia Primary School 5139 Movelle Primary School 113 Newport Lakes Primary School 1402 North Melbourne Primary School 4741 St Albans East Primary School 4948 St Albans Heights Primary School St Albans Meadows Primary School 5118 2969 St Albans Primary School 8330 St Albans Secondary College 4945 St Albans South Primary School 5047 Stevensville Primary School 8790 Sunshine College 4645 Sunshine East Primary School 4744 Sunshine Heights Primary School 4745 Sunshine North Primary School 8405 University High School 4788 Wembley Primary School 8838 Western English Language School 8475 Williamstown High School 2832 Yarraville West Primary School

rthorn Motropoliton Pogion

Northerr	n Metropolitan Region
1886	Abbotsford Primary School
8721	Banksia Secondary College
4309	Bell Primary School
5453	Belle Vue Park Primary School
5186	Bethal Primary School
8805	Box Forest Secondary College
7660	Broadmeadows English Language Centre
4875	Broadmeadows Primary School
7660	Broadmeadows Secondary College
3179	Brunswick East Primary School
8807	Brunswick English Language Centre
3585	Brunswick North Primary School
8807	Brunswick Secondary College
5034	Campbellfield Heights Primary School
1360	Clifton Hill Primary School
4543	Coburg North Primary School
484	Coburg Primary School
3941	Coburg West Primary School
6212	Collingwood College
8748	Collingwood English Language School
4952	Coolaroo South Primary School
4933	Dallas North Primary School
4900	Dallas Primary School
7813	Epping Secondary College
2711	Fairfield Primary School
3590	Fawkner Primary School
450	Fitzroy Primary School
5260	Glen Katherine Primary School
4782	Glenroy North Primary School
4267	Haig Street Primary School
4845	Kingsbury Primary School
7980	Lakeside Secondary College
5035	Lalor North Primary School
7986	Lalor North Secondary College
5003	Lalor Park Primary School
4709	Lalor Primary School
7985	Lalor Secondary College
5074	Lalor West Primary School
5227	Meadow Heights Primary School
5452	Meadowbank Primary School
8819	Melbourne Girls College
6240	Merrilands College
2837	Moreland Primary School
4646	Newlands Primary School
3618	Norris Bank Primary School
8180	Northcote High School
1401	Northcote Primary School
8227	Pascoe Vale Girls Secondary College
4731	Pascoe Vale North Primary School
3806	Penders Grove Primary School
4316	Preston East Primary School

8240	Preston Girls Secondary College	8105
4764	Preston North East Primary School	8744
1494	Preston Primary School	4190
824	Preston South Primary School	1601
3885	Preston West Primary School	5285
8245	Princes Hill Secondary College	5281
8708	Reservoir District Secondary College	5416
4686	Reservoir East Primary School	8734
3960	Reservoir Primary School	5168
5269	Richmond Primary School	8801
5044	Richmond West Primary School	4832
8407	Roxburgh College	8823
4956	Ruthven Primary School	8428
5134	Thomastown Meadows Primary School	8462
631	Thomastown Primary School	8474
8383	Thomastown Secondary College	0111
4999	Thomastown West Primary School	South
8797	Thornbury High School	8733
3889	Thornbury Primary School	1181
3139	Wales Street Primary School	7255
4177	Westgarth Primary School	5435
5271	Yarra Primary School	3820
5271		4941
Eastern	Metropolitan Region	7712
5427	Albany Rise Primary School	3336
5428	Amsleigh Park Primary School	4384
5097	Ashwood School	7723
7550	Balwyn High School	4712
4638	Balwyn North Primary School	5108
4973	Bayswater South Primary School	8326
5039	Bayswater West Primary School	7760
4675	Belmore School	4723
8747	Blackburn English Language School	4810
7635	Box Hill High School	4217
454	Burwood East Primary School	5424
5225	Burwood East Special Developmental School	4921
4932	Burwood Heights Primary School	7810
43 <u>3</u> 2 888	Camberwell Primary School	3942
4840	Clayton West Primary School	5116
7755	Croydon Secondary College	8704
3680	Deepdene Primary School	8704
5000 5454	Doncaster Gardens Primary School	4730
7776	Doncaster Secondary College	4730
8724	Forest Hill College	4802 7903
	-	7903 5422
8808 5010	Glen Waverley Secondary College	5422 4771
	Glendal Primary School	
5345	Heany Park Primary School	8000
4176	Hughesdale Primary School	5103
4716	Huntingdale Primary School	8749 2675
5295	Karoo Primary School	3675
4816	Kerrimuir Primary School	8813
7950	Kew High School	2932
7954	Koonung Secondary College	5120
1866	Lysterfield Primary School	5235
5212	Milgate Primary School	4859
4923	Mount View Primary School	5070

105 Mount Waverley Secondary College	105	Mount Waver	ley Secondary	/ College
--------------------------------------	-----	-------------	---------------	-----------

- Mullauna Secondary College
- 4190 Nunawading Primary School
- 1601 Oakleigh Primary School
- 5285 Orchard Grove Primary School
- 5281 Park Ridge Primary School
- 5416 Parkhill Primary School
- 8734 Rowville Secondary College
- 5168 Serpell Primary School
- 8801 South Oakleigh Secondary College
- 4832 Sussex Heights Primary School
- 8823 Templestowe College
- 8428 Wantirna College
- 8462 Wellington Secondary College
- 8474 Wheelers Hill Secondary College

Southern Metropolitan Region

- Albert Park College
- 1181 Albert Park Primary School
- 7255 Bentleigh Secondary College
- 5435 Carwatha College P-12
- 3820 Caulfield Junior College
- 4941 Chandler Primary School
- 7712 Chandler Secondary College
- 3336 Clarinda Primary School
- 4384 Clayton South Primary School
- 7723 Cleeland Secondary College
- 4712 Coatesville Primary School
- 5108 Coomoora Primary School
- 8326 Coomoora Secondary College
- 7760 Dandenong High School
- 1723 Dandenong North Primary School
- 1810 Dandenong South Primary School
- 4217 Dandenong West Primary School
- 5424 Doveton Heights Primary School
- 4921 Doveton North Primary School
- 7810 Elwood College
- 3942 Elwood Primary School
- 5116 Eumemmerring Primary School
- Glen Eira College
- 3704 Glen Eira English Language Centre
- 4730 Harrisfield Primary School
- Heatherhill Primary School
- 903 Heatherhill Secondary College
- 5422 Le Page Primary School
- Lyndale Primary School
- 3000 Lyndale Secondary College
- 103 Maralinga Primary School
- Noble Park English Language School
- 3675 Noble Park Primary School
- Noble Park Secondary College
- 2932 Port Melbourne Primary School
- Silverton Primary School
- 235 Southern Cross Primary School
- 4859 Southvale Primary School5070 Spring Valley Primary School

- 3507 Springvale English Language Centre
- 5373 Springvale Heights Primary School
- 3507 Springvale Primary School
- 8325 Springvale Secondary College
- 5015 Springvale South Primary School
- 4966 Springvale West Primary School
- 1479 St Kilda Primary School
- 1896 Stonnington Primary School
- 5055 Wallarano Primary School
- 8470 Westall English Language Centre
- 4851 Westall Primary School
- 8470 Westall Secondary College
- 4807 Yarraman Park Primary School

Barwon South Western Region

- 4962 Bell Park North Primary School
- 4927 Corio South Primary School
- 14962 Geelong English Language Program
- 8175 Norlane High School
- 4880 Norlane West Primary School
- 7856 North Geelong Secondary College
- 8820 Western Heights Secondary College

Grampians Region

- 7540 Ballarat High School
- 8818 Horsham College

Loddon Mallee Region

- 4263 Cardross Primary School
- 8045 Mildura Senior College
- 4057 Red Cliffs Primary School
- 6251 Robinvale Consolidated School
- 8275 Robinvale Secondary College

Hume Region

- 7725 Cobram Secondary College
- 4657 Gowrie Street Primary School Shepparton
- 8073 Mooroopna Secondary College
- 8320 Shepparton High School
- 1441 Tatura Primary School
- 8422 Wanganui Park Secondary College

Gippsland Region

- 4970 Churchill Primary School
- 2136 Commercial Road Primary School Morwell
- 2383 Mirboo North Primary School

Appendix 11: Interpreting and translating assignments, government schools, Victoria, 2005

Language	On-site interpreting assignments	Telephone interpreting assignments	Translating assignments
Arabic	754	165	42
Albanian	52	9	3
Amharic	63	5	-
Armenian	1	1	-
Assyrian	79	11	-
Auslan	272	-	-
Bosnian	104	11	5
Burmese	37	8	
Cambodian	239	29	11
Cantonese	450	62	-
Chilean	6	-	-
Chaldean	-	1	-
Croatian	46	12	2
Dari	170	33	3
Dinka	231	48	-
French	9	-	1
German	1	-	-
Greek	64	11	3
Hakka	121	60	-
Harare	1	-	-
Hindi	30	8	-
Hmong	16	1	2
Hungarian	3	-	6
Indonesian	15	1	-
Italian	15	-	2
Japanese	45	6	-
Karen	14	13	-
Kirundi	16	6	-
Kiswahili	35	27	-
Korean	59	7	2
Kurdish	14	2	-
Lao	29	6	2
Liberian English	5	-	-
Macedonian	99	11	6
Maltese	2	-	1
Mandarin	410	68	33
Mandingo	1	-	-

Language	On-site interpreting assignments	Telephone interpreting assignments	Translating assignments
Nuer	65	12	-
Oromo	26	4	1
Pashtu	45	11	-
Persian	107	10	11
Polish	14	2	1
Portuguese	20	-	1
Punjabi	7	2	-
Romanian	20	1	1
Russian	37	1	1
Samoan	20	1	2
Serbian	185	26	6
Shanghainese	1	-	-
Sinhalese	35	4	2
Slovak	1		-
Somali	257	36	14
Spanish	99	7	7
Sudanese Arabic	113	41	-
Tagalog	27	-	6
Tamil	29	2	2
Teo chew	15	-	-
Tetum	8	-	-
Thai	46	1	-
Tigre	3	1	-
Tigrinya	64	13	1
Timorese Hakka	13	4	-
Tongan	6	-	-
Turkish	516	49	12
Turkmen	1	-	-
Urdu	11	6	1
Vietnamese	1257	317	69
Total	6556	1173	262

Source: All Graduates Interpreting and Translating Services Annual Report 2005