# English as a second language in Victorian government schools 2004

Department of Education & Training Victoria



Published by LOTE, ESL and Multicultural Education Unit Learning Programs Branch Student Learning Division Office of Learning and Teaching Department of Education & Training 33 St Andrews Place East Melbourne Victoria 3002 April 2005

Also published on <www.sofweb.vic.edu.au/lem/esl/index.htm>

© Copyright State of Victoria 2005

This publication is copyright. No part may be reproduced by any process except in accordance with the provisions of the *Copyright Act 1968*.

Authorised by Department of Education & Training 2 Treasury Place East Melbourne Victoria 3002

For further information on English as a second language (ESL) programs in Victorian government schools, go to <www.sofweb.vic.edu.au/lem/esl/index.htm> or telephone (03) 9637 2039.

## Preface

This report provides information on English as a second language (ESL) programs and support services for 2004. It is based on:

- data from the Language Background other than English census conducted in all government schools in August 2004
- new arrivals data for the Commonwealth funding period from 1 November 2003 to 31 October 2004
- data from the English as a Second Language (ESL) Survey completed in August 2004 by all schools in receipt of ESL index funding and/or multicultural education aide funding in their 2004 school global budgets
- interpreting and translating data for 2004.

**Part 1** provides contextual information and broad data relating to students from language backgrounds other than English and information on support provided to schools. It sets the context for the following two parts.

**Part 2** provides information on ESL provision for newly arrived students in intensive ESL settings.

**Part 3** provides information on ESL provision for students from language backgrounds other than English in mainstream schools.

Eleven appendices provide supplementary information.

This report is published online and is available, together with previous reports, at </www.sofweb.vic.edu.au/lem/esl/eannu.htm>.

## Acronyms and abbreviations

BSW	Barwon South Western (Region)
CHW	Central Highlands Wimmera (Region)
EFT	Equivalent full-time
EMR	Eastern Metropolitan Region
ESL	English as a second language
GIP	Gippsland (Region)
GNE	Goulburn North Eastern (Region)
LBOTE	Language Background other than English (census)
LCM	Loddon Campaspe Mallee (Region)
LMERC	Languages and Multicultural Education Resource Centre
NMR	Northern Metropolitan Region
SMR	Southern Metropolitan Region
VCAA	Victorian Curriculum and Assessment Authority
WMR	Western Metropolitan Region

# Contents

Preface		3
Acronyms and		3
List of figure	es and tables	5
Part 1: Intro	duction	6
	roader education and training context	6
Defining the st	-	6
Data collection	17	
Students' lang	uage backgrounds	7
Support servic	es	9
Part 2: ESL	for newly arrived students	11
Students' lang	uage backgrounds	12
-	newly arrived students	13
Summary data	19	
Part 3: ESL	in mainstream schools	20
ESL index fun	ding	20
	in mainstream schools	21
	education aides	25
Support for pa	rents and schools	26
Appendices.	•••••••••••••••••••••••••••••••••••••••	28
Appendix 1:	ESL publications	28
Appendix 2:	ESL newly arrived students by country of birth and region, government schools, Victoria, 2004	29
Appendix 3:	ESL newly arrived students by eligibility and region, government schools,	2)
rippendix 5.	Victoria, 2004	31
Appendix 4:	ESL newly arrived students by language and region, government schools,	01
II .	Victoria, 2004	32
Appendix 5:	English language schools and centres, Victoria, 2004	35
Appendix 6:	Location of intensive outposting and visiting outposting programs, government	
	schools, Victoria, 2004	36
Appendix 7:	ESL index funding levels, government schools, Victoria, 2004	39
Appendix 8:	Government primary schools receiving ESL index funding, Victoria, 2004	40
Appendix 9:	Government secondary schools receiving ESL index funding, Victoria, 2004	45
Appendix 10:	Government schools receiving multicultural education aide funding, Victoria,	47
Appendix 11.	2004 Intermeting and translating assignments, government schools, Vietoria, 2004	47
Appendix 11:	Interpreting and translating assignments, government schools, Victoria, 2004	50

# List of figures and tables

Figure 1	Main language spoken at home by students from language backgrounds other than English, government schools, Victoria, 2004	8
Figure 2	ESL newly arrived students by country of birth, government schools, Victoria, 2004	11
Figure 3	ESL newly arrived students by residency status and region, government schools, Victoria, 2004	12
Figure 4	Language backgrounds of ESL newly arrived students, government schools, Victoria, 2004	13
Figure 5 Figure 6	Primary ESL program types, government schools, Victoria, 2004 Primary teachers with ESL qualifications or currently undertaking ESL qualifications teaching in ESL programs, government schools, Victoria, 2004	22 23
Figure 7 Figure 8	Secondary ESL program types, government schools, Victoria, 2004 Secondary teachers with ESL qualifications or currently undertaking ESL qualifications teaching in ESL programs, government schools, Victoria, 2004	24 24
Table 1	Students from language backgrounds other than English by main language spoken at home and region, government schools, Victoria, 2004	9
Table 2	Students accessing the Isolated ESL Student Support Program by region, sector and residency status, government schools, Victoria, 2004	16
Table 3	Outreach services provided to schools and students, government schools, Victoria, 2004	17
Table 4	Students in ESL new arrival programs, government schools, Victoria, 2001–2004	19
Table 5	ESL programs by school type and funding allocation, government schools, Victoria, 2004	20
Table 6	ESL index funding by region, government schools, Victoria, 2004	21
Table 7	Types of students in ESL programs, government schools, Victoria, 2004	25
Table 8	Multicultural education aides by region, government schools, Victoria, 2004	25
Table 9	Multicultural education aides by school type, government schools, Victoria, 2004	26

## **Part 1: Introduction**

## ESL and the broader education and training context

The ESL program in Victorian government schools aims to meet the educational needs of students from culturally and linguistically diverse backgrounds who are learning English as a second or additional language. It fits within the Government's vision set out in *Growing Victoria Together:* A vision for Victoria to 2010 and beyond and the Government's goal of high quality education and training for lifelong learning.

Education is the key to creating a dynamic, successful community and improving all Victorians' life opportunities. Victoria must be a place where children get the best possible start to their education and where people of all ages are motivated to keep learning. (*Growing Victoria Together* 2005: 10)

The ESL program supports two of the three Growing Victoria Together performance measures:

- The proportion of Victorian primary students achieving the national benchmark levels for reading, writing and numeracy will be at or above the national average.
- By 2010, 90 per cent of young people in Victoria will successfully complete Year 12 or its equivalent.

## **Department's Corporate Plan**

The DE&T 2003–2006 Corporate Plan sets out the vision and mission, objectives and strategies of the Department for the three-year period. The ESL program supports the Department's vision – an assured future for all Victorians and a prosperous society through learning. The program also aligns with the Department's mission of providing high-quality education and training that:

- raises achievement
- reduces disparity
- leads to opportunities.

The ESL program contributes to the Corporate Plan strategy to 'improve curriculum and qualifications' to meet the learning needs of the target group of students.

## Blueprint for Victorian Government schools

Released in November 2003, the *Blueprint for Victorian Government Schools* has as one of its priority areas 'recognising and responding to diverse student needs'. The *Blueprint* has clear implications for the wide range of ESL learners and for programs and support services for students from language backgrounds other than English.

## Defining the student group

In 2004, 135,823 students in government schools (approximately 25 per cent) were from language backgrounds other than English. Of these, 3762 were newly arrived in Australia. More than 130 languages were spoken in their homes.

A student is defined as having a language background other than English if either the student or one or both parents was born in a non-English speaking country. The term 'language background other than English' is considered to relate to both cultural and linguistic aspects of students' backgrounds. Of this broad group, 46,052 (33.9 per cent) met the criteria for ESL index funding,

that is, English was not the main language spoken at home and they had been enrolled in an Australian school for less than seven years.

Extending services to government school students for whom English is a second language is a Victorian Government priority. Included in these services is the provision of specific ESL programs to improve the educational opportunities and outcomes of these students. Services include:

- intensive programs for newly arrived ESL students
- support for ESL students in mainstream school
- support for parents/guardians and school communities.

## **Data collection**

The Department of Education & Training collects three main sources of data. These are used to maintain accurate records on students for whom English is a second language for planning and funding purposes and for State and Commonwealth accountability requirements.

## Language Background other than English census

This census provides detailed information on students from language backgrounds other than English who are enrolled in government schools in Victoria. All schools complete the census in August each year, providing details such as students' main language spoken at home and date of enrolment in an Australian school. ESL index funding for the following year is based on this census.

#### New arrivals data collection

The Department collects data on newly arrived students twice a year in accordance with Commonwealth funding requirements. There are two Commonwealth funding periods – 1 November to 30 June (period A) and 1 July to 31 October (period B).

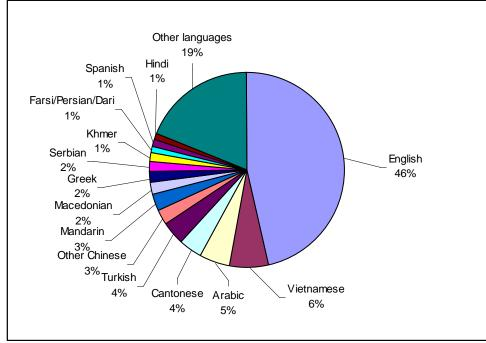
#### **ESL** survey

The ESL survey, conducted annually by the Office of Learning and Teaching, seeks information from all schools in receipt of ESL index funding. The survey provides a profile of the range of ESL learners and the types of ESL programs in government schools.

## Students' language backgrounds

Figure 1 is based on data collected from the Language Background other than English census and shows the percentage distribution of the main language spoken in the homes of students. The broad definition of language background other than English (see page 6) accounts for the high percentage of students recorded as speaking English as the main language at home.

# Figure 1: Main language spoken at home by students from language backgrounds other than English, government schools, Victoria, 2004



Source: LBOTE Census 2004

The regional distribution of students from language backgrounds other than English in 2004 appears in Table 1.

Language	Total	WMR	NMR	EMR	SMR	BSW	CHW	LCM	GNE	GIP
Arabic	7,020	1,418	3,722	524	973	20	13	33	313	4
Cantonese	5,221	833	464	2,914	951	24	7	13	6	9
English	63,090	10,206	11,534	17,111	15,702	2,416	1,042	1,737	1,821	1,521
Farsi/Persian/Dari	1,621	138	148	505	804	15	9	2	-	-
Greek	2,683	506	946	656	504	15	7	17	22	10
Hindi	1,522	264	256	404	573	6	3	5	8	3
Khmer	1,725	31	68	194	1,419	5	-	3	_	5
Macedonian	2,713	1,103	1,379	44	106	74	3	-	2	2
Mandarin	3,527	272	519	1,882	802	13	10	9	7	13
Other Chinese	3,705	493	393	1,853	880	25	12	20	6	23
Serbian	2,272	662	260	210	994	117	13	3	12	1
Spanish	1,619	642	210	199	541	11	5	4	5	2
Turkish	5,139	1,004	2,895	186	722	39	3	103	187	-
Vietnamese	8,448	4,280	1,173	958	1,972	26	8	15	2	14
Subtotal	110,305	21,852	23,967	27,640	26,943	2,806	1,135	1,964	2,391	1,607
Other languages <sup>1</sup>	25,518	6,066	5,438	4,272	8,551	430	98	301	273	89
Total	135,823	27,918	29,405	31,912	35,494	3,236	1,233	2,265	2,664	1,696

Table 1: Students from language backgrounds other than English by main language spokenat home and region, government schools, Victoria, 2004

<sup>1</sup> This group comprises more than 110 languages with fewer than 1500 speakers per language. Source: LBOTE census 2004

## Support services

The provision of appropriate ESL programs for students from language backgrounds other than English is a key strategy in the achievement of the Government's goal of high-quality education and training for lifelong learning. With almost 25 per cent of the population from a language background other than English, the provision of appropriate ESL programs in Victorian government schools for those students who need ESL teaching is an essential element of the education system.

## LOTE, ESL and Multicultural Education Unit

The LOTE, ESL and Multicultural Education Unit in the Office of Learning and Teaching coordinates services to support students and families from language backgrounds other than English in order to assist schools to improve students' access to high-quality education.

## Newly arrived students

Support for ESL newly arrived students in Victorian government schools is outlined in Part 2.

## Post-newly arrived students

Support for post-newly arrived students in Victorian government schools is outlined in Part 3.

## Support for teachers

## Curriculum materials

Over the last few years, curriculum materials have been developed by the Department of Education & Training and the Victorian Curriculum and Assessment Authority (VCAA) to

support teachers of students who are ESL learners. The *ESL Companion to the English Curriculum and Standards Framework II* provides a broad overview of the stages of English language development and sets out the framework for ESL teacher support materials written in Victoria. See Appendix 1 for a list of ESL publications.

#### Languages and Multicultural Education Resource Centre

The Languages and Multicultural Education Resource Centre (LMERC) is a specialist resource centre supporting programs in Victorian schools in the following areas:

- ESL
- languages other than English
- multicultural education
- studies of Asia
- anti-racism, human rights, citizenship and peace education.

LMERC is located at 150 Palmerston Street, Carlton 3053 (telephone (03) 9349 2400). The website is <www.sofweb.vic.edu.au/lem/lmerc/index.htm>.

#### Interpreting and translating services

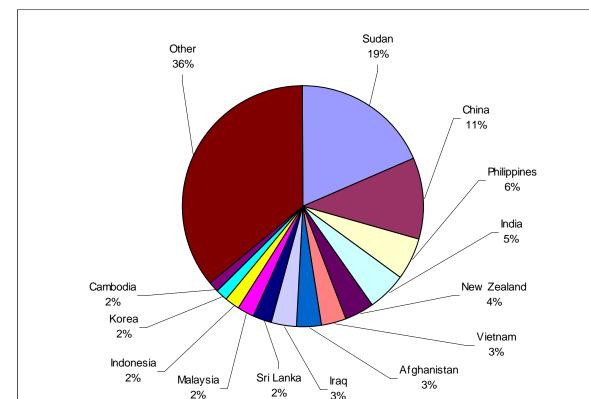
See 'Support for parents and schools' in Part 3.

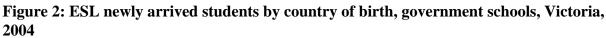
## Part 2: ESL for newly arrived students

Newly arrived ESL learners are defined as those who meet the eligibility criteria for Commonwealth per-student funding for the target group of students. They include permanent residents from language backgrounds other than English in need of intensive English language tuition. Students must enrol in an intensive ESL program within six months of their arrival in Australia if they are in Years 1 to 12, or within 18 months of arrival if they are in the Preparatory year. In addition to those students who meet these criteria, a significant number of new arrivals who do not meet the residency criteria, as well as students on bridging visas seeking asylum, are able to access an intensive program if they are eligible to enrol as non-fee-paying students in government schools.

The Commonwealth Government provided a once only per-student grant of \$4854 in 2004 for each eligible newly arrived student. Funding for all of the capital works (buildings and related facilities) for the program and various grants and allowances were provided by the State Government.

In 2004, 3762 new arrivals from more than 120 countries enrolled in Victorian government schools. The majority, 2672 (71 per cent), including 27 on temporary protection visas, met Commonwealth eligibility criteria. The other 1090 students (29 per cent) did not meet the residency criterion. These included students on New Zealand passports and students on bridging or temporary visas.





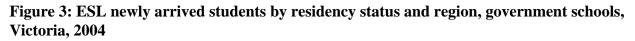
Source: New Arrivals Data Collection 2004

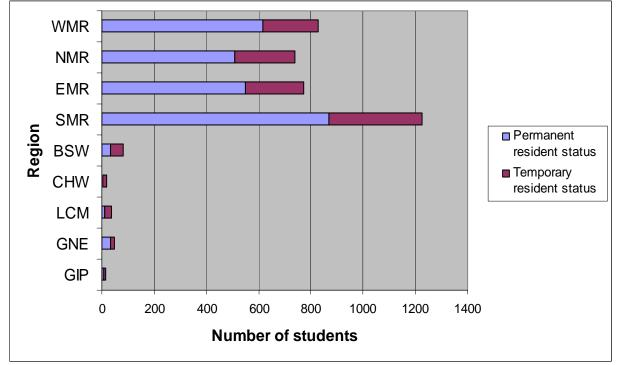
The countries of birth of newly arrived ESL students vary from year to year and reflect world events and Commonwealth immigration policy. In 2004, the highest numbers of students were

born in Sudan, China, The Philippines and India, as shown in Figure 2. A complete list of newly arrived ESL students by country of birth and region can be found in Appendix 2.

A number of students holding New Zealand passports are from Polynesian self-governing countries in a free association with New Zealand and have New Zealand citizenship, for example, students from the Cook Islands. An increasing number of ESL newly arrived students enter Australia via New Zealand.

In 2004, 3564 (94.7 per cent) newly arrived students were enrolled in schools in the four metropolitan regions and 198 (5.3 per cent) in non-metropolitan regions. Figure 3 shows the regional distribution of newly arrived students in 2004. Data by region relating to eligibility is provided in Appendix 3.





Source: New Arrivals Data Collection 2004

## Students' language backgrounds

The 3762 ESL new arrivals who enrolled in Victorian government schools in 2004 spoke more than 100 languages. The top five language groups were Other African (460 students), Arabic (412), Mandarin (333), Tagalog (193) and Farsi/Persian/Dari (156).

Figure 4 shows the percentage breakdown of the main languages spoken by ESL newly arrived students in Victoria. See Appendix 4 for a distribution of these students, by language, among the nine regions.

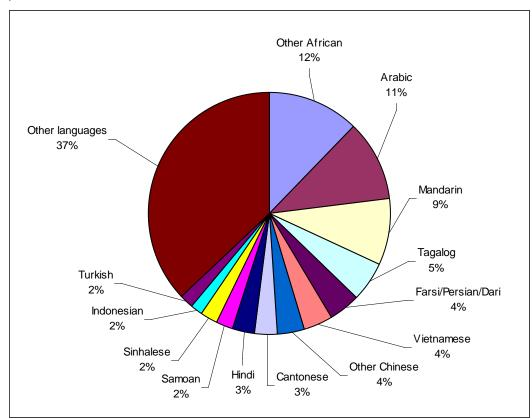


Figure 4: Language backgrounds of ESL newly arrived students, government schools, Victoria, 2004

Source: New Arrivals Data Collection 2004

## Programs for newly arrived students

In the government sector, newly arrived primary and secondary ESL students are able to attend an intensive English language program to prepare them for mainstream schooling. While the programs cater mainly for permanent residents, some students who are temporary residents are able to enrol. Ideally, students undertake an intensive English language program at one of the English language schools and centres in the metropolitan area. Alternative programs for students who are unable to attend an English language school or centre are outlined below.

There are four broad categories of students catered for within the New Arrivals Program:

- permanent residents of Australia who attract Commonwealth funding
- temporary residents of Australia who do not attract Commonwealth funding but satisfy all Commonwealth eligibility criteria except permanent residency
- students on temporary protection visas
- permanent and temporary residents of Australia who fall outside the Commonwealth eligibility criteria in terms of length of time in Australia but are in need of intensive ESL support.

The following data refers to the first three categories of students – permanent and temporary resident students enrolling within their eligibility period.

## English language schools and centres

In 2004, the New Arrivals Program was delivered principally through four English language schools, five English language centres, the Geelong English Language Program and the Shepparton New Arrivals Program (see Appendix 5).

Students participate in a full-time, intensive program at an English language school or centre for two to four terms and are taught English within the context of the key learning areas. The smaller classes and the high number of contact hours enable teachers to deliver an intensive program tailored to the differing needs of students. This helps them to adapt as quickly as possible to the Australian education system and society. Programs are structured to promote smooth transition into mainstream schools. Students can enrol directly in an English language school or centre or are referred by a mainstream school or community organisation.

Of the 3762 new arrivals in 2004, a total of 1460 (38.8 per cent) enrolled in English language schools or centres. Of these, 579 were primary students (25.2 per cent of total primary newly arrived students) and 881 were secondary students (60.1 per cent of total secondary newly arrived students).

In 2004, a total of 40.8 equivalent full-time (EFT) primary teachers and 77.9 EFT secondary teachers catered for the needs of up to 442 primary and 624 secondary students at any one time. Throughout the year, ESL contingency funding was made available to English language schools or centres where the numbers of new arrivals exceeded target enrolments.

## Geelong English Language Program

A team of teachers working in the Geelong English Language Program provided support for new arrivals in the Geelong area. In 2004, 2.7 EFT primary teachers and 1.0 EFT secondary teacher provided ESL program support to 36 primary and 15 secondary students. The program is based on a visiting teacher model.

## **Shepparton New Arrivals Program**

A new arrivals program was established in the Shepparton area in 1997. In 2004, 5.3 EFT teachers working in a cluster of primary and secondary schools provided a program for 15 primary and seven secondary new arrivals. These teachers also supported post-new arrival students in the cluster. Due to changes in settlement patterns, there was a significant decrease in the number of new arrivals in the Shepparton program in 2004.

## Outposting

Newly arrived primary students are often unable to travel long distances to one of the five intensive ESL programs in English language schools and centres in the metropolitan area. Participation in an outposting program is an alternative for these students.

There are two sorts of outposting programs coordinated by English language schools and centres with programs for primary students.

• **Intensive** – primary teachers from an English language school or centre are assigned to a mainstream primary school, or a cluster of schools, to provide an intensive new arrivals program for eligible students. Students are grouped according to their stage of schooling and English language needs and receive an intensive English language program for up to four days a week. They remain enrolled in their host school and participate in the host school program when not in an intensive ESL class. In 2004, 312 primary newly arrived students (13.6 per cent of total primary new arrivals) received an intensive ESL program through outposting in 20 schools.

• **Visiting** – primary teachers from an English language school or centre visit a number of primary schools within a serviceable geographical area where new arrivals are enrolled. These teachers divide the week among the schools, following a timetable that best meets the needs of the targeted students. In 2003, 192 primary newly arrived students (8.4 per cent of total primary new arrivals) received a visiting outposting program in 83 schools.

See Appendix 6 for a list of intensive outposting and visiting outposting locations in 2004.

## Isolated ESL Student Support Program

Eligible primary and secondary newly arrived students needing ESL support in non-metropolitan and metropolitan fringe areas may receive assistance through the Isolated ESL Student Support Program.

There are two forms of support:

- **Direct** funding is provided to release an ESL-qualified teacher on staff, or to employ an ESL-qualified casual relief teacher, to provide ESL support to the student.
- **Mentor** where an ESL-qualified teacher is not available, funding is provided to enable a staff member to attend an English language school or centre for mentor support, during which areas such as monitoring ESL development, resource selection and teaching strategies are covered. The participating school also receives funding to employ a casual relief teacher while the staff member supports the newly arrived student.

Table 2 shows that a total of 59 students from 38 schools accessed the program in 2004.

Table 2: Students accessing the Isolated ESL Student Support Program by region, sector
and residency status, government schools, Victoria, 2004

Region	Number of	Students with	Students with	Total student			
	schools	permanent residency	temporary residency	Student			
Primary							
EMR	1	-	2	2			
SMR	3	1	4	5			
BSW	3	6	2	8			
CHW	6	2	7	9			
LCM	6	2	6	8			
GNE	5	4	2	6			
GIP	4	2	4	6			
Subtotal	28	17	27	44			
Secondary	/						
EMR	_	_	_	_			
SMR	1	3	_	3			
BSW	1	2	_	2			
CHW	2	3	1	4			
LCM	2	2	_	2			
GNE	2	1	1	2			
GIP	2	2	_	2			
Subtotal	10	13	2	15			
Primary ar	nd secondary						
EMR	1	-	2	2			
SMR	4	4	4	8			
BSW	4	8	2	10			
CHW	8	5	8	13			
LCM	8	4	6	10			
GNE	7	5	3	8			
GIP	6	4	4	8			
Total	38	30	29	59			

Source: New arrivals Data Collection 2004

## **New Arrivals Kit**

Schools in non-metropolitan and outer-metropolitan areas with isolated new arrivals can borrow the New Arrivals Kit, consisting of a selection of ESL resources, which is sent from LMERC to schools on request. In 2004, a total of 35 kits were made available to 29 primary schools and six secondary colleges. Several Department of Education & Training publications, including *Where's English?*, *Beginning ESL: Support material for primary new arrivals, No English: Don't panic, No English 2: Questions and answers* and *Language games for ESL students* were provided free to schools with the kit.

#### **Outreach services**

In 2004, new arrivals continued to enrol in metropolitan schools that were not accustomed to catering for such students. Many such students, particularly those of primary age, were not readily able to access existing new arrivals programs and support. Outreach services coordinators supported schools in catering for these students and in raising the awareness of schools of the support available under the New Arrivals Program.

Outreach services coordinators are based in each of the four metropolitan English language schools, providing services to schools within their regions:

- Blackburn English Language School Eastern Metropolitan Region
- Collingwood English Language School Northern Metropolitan Region
- Noble Park English Language School Southern Metropolitan Region
- Western English Language School Western Metropolitan Region.

In cooperation with schools, outreach services coordinators:

- assist teachers to assess the English language learning needs of newly arrived students
- recommend the most suitable support program available, such as attendance at an English language school or centre, outposting or visiting outposting program, or, where these options are not appropriate, assist in developing an individual/school-based program for the student
- provide information to schools and parents about the New Arrivals Program
- ensure that schools are aware of the full range of community settlement and educational support services available to students and their families.

Table 3 shows that a total of 421 students were assessed in their schools by outreach services coordinators.

Table 3: Outreach services provided to schools and students, government schools, Victoria,
2004

English language school	Num	Total			
(region)	Term 1	Term 2	Term 3	Term 4	
Blackburn (EMR)	46	27	21	26	120
Collingwood (NMR)	31	27	36	26	120
Noble Park (SMR)	32	31	23	23	109
Western (WMR) <sup>1</sup>		25		47	72
Total	109	110	80	122	421

<sup>1</sup> Data per semester

Source: New Arrivals Data Collection 2004

#### In-school support programs

In-school support programs for newly arrived ESL students had the highest number of students (1677) of all program types in 2004. They included any or all of the following in flexible combinations so that the needs of newly arrived students were identified and supported in their mainstream schools:

- outreach services provided by English language schools and centres
- ESL support materials in hard-copy, video and CD-ROM formats
- ESL website

- New Arrivals Kit
- access to the LMERC Resource Centre
- interpreting and translating services.

## **Refugee students**

During 2004, the number of new arrival students entering primary and secondary schools on refugee and humanitarian visas with little, no or severely interrupted schooling increased significantly.

Initiatives introduced in 2004 to provide additional support for these students were designed to:

- increase school communities' capacity to understand and meet the needs of students with disrupted, little or no schooling
- strengthen existing ESL programs and provision.

These initiatives included:

- additional funding to English language schools and centres for literacy support
- the appointment of transition coordinators to English language schools and centres to further support the transition of students from intensive English language programs to mainstream schools
- the development of guidelines for providing bridging programs in mainstream schools for ESL learners with little, no or disrupted schooling
- in consultation with regions, additional funding to selected schools to support the literacy needs of ESL students
- meetings with Local Learning and Employment Networks to discuss approaches to meeting the needs of young refugee people
- support for the Victorian Schools Innovation Commission's Refugee Education Partnership Project.

## Summary data

Summary 2004 data for the various components of the ESL New Arrivals Program appears in Table 4 below. The previous three years are shown for comparative purposes.

<b>D</b>	<b>2001</b> <sup>1</sup>	00001	00001	00041	Difference
Program	2001	<b>2002</b> <sup>1</sup>	<b>200</b> 3 <sup>1</sup>	<b>200</b> 4 <sup>1</sup>	2004 – 2003
Primary	1	1			
English language schools and centres	348	497	618	579	-39
Geelong English Language Program	26	21	17	36	19
Shepparton New Arrivals Program	12	72	47	15	-32
Outposting – intensive	337	267	251	312	61
Outposting – visiting	37	151	178	192	14
Isolated support	48	36	50	38	-12
In-school	1260	1015	1014	1124	110
Subtotal	2068	2059	2175	2296	121
Secondary					
English language schools and centres	708	816	878	881	3
Geelong English Language Program	20	29	8	15	7
Shepparton New Arrivals Program	4	23	31	7	-24
Isolated support	8	4	23	10	–13
In-school	516	469	558	553	-5
Subtotal	1256	1341	1498	1466	-32
Primary and secondary					
English language schools and centres	1056	1313	1496	1460	-36
Geelong English Language Program	46	50	25	51	26
Shepparton New Arrivals Program	16	95	78	22	-56
Outposting – intensive	337	267	251	312	61
Outposting – visiting	37	151	178	192	14
Isolated support	56	40	73	48	-25
In-school	1776	1484	1572	1677	105
Total	3324	3400	3673	3762	89

Table 4: Students in ESL new arrival programs, government schools, Victoria, 2001–2004

<sup>1</sup> Figures include all students, not only those students eligible for Commonwealth funding in each year. Source: New Arrivals data collections 2001–2004

While the figures over the last four years indicate an increase in newly arrived students enrolled in Victorian government schools, numbers vary in accordance with immigration policy and settlement patterns over which the Department of Education & Training has no control.

## Part 3: ESL in mainstream schools

In 2004, 478 mainstream schools were provided with ESL index funding. In addition, 243 schools received funding for multicultural education aides to support students from language backgrounds other than English.

## ESL index funding

ESL index funding is allocated to schools through their school global budget to provide ESL programs and support. For the 2004 school year, funding was based on data collected from the Language Background other than English census conducted in all government schools in August 2003. Since not all students from language backgrounds other than English require specific ESL teaching, students are required to satisfy the following two criteria to be eligible for ESL index funding:

- the main language spoken at home is not English
- students have been enrolled in an Australian school for less than seven years.

Using these criteria 46,052 of a total of 135,823 students from language backgrounds other than English were identified as eligible for ESL support in 2004. A weighted formula reflecting both the length of time in an Australian school and the stage of schooling was then applied to the students identified. Schools were required to meet a funding threshold of \$9500 (primary) and \$20,000 (secondary) before being eligible for ESL index funding. See Appendix 7 for ESL index levels, weightings and per-student funding rates for 2004.

In 2004 the ESL index underwent a significant revision as part of the new student resource package implemented for the 2005 school year.

## Allocation of resources

Table 5 indicates that in 2004 more than \$23.2 million of ESL index funding was allocated to government schools via their global budgets to provide ESL programs. During 2004, ESL contingency funding was also allocated to a number of primary and secondary schools to assist them to provide support for ESL students who had enrolled since the August 2003 census. Some of these schools already received ESL index funding.

Table 5: ESL programs by school type and funding allocation, government schools,Victoria, 2004

School type	Number of schools	Funding (\$)
Primary	344	11,359,128
Primary-secondary (primary programs) <sup>1</sup>	9	259,758
Subtotal primary	353	11,618,886
Secondary	116	11,127,163
Primary-secondary (secondary programs) <sup>1</sup>	9	506,547
Subtotal secondary	125	11,633,710
Total	478	23,252,596

<sup>1</sup> Primary–secondary schools include P–12 and P–8 schools. Six primary–secondary schools received funding for both primary and secondary ESL programs.

Source: Department of Education & Training 2004

For a listing of schools that received ESL index funding in 2004, see Appendix 8 (primary schools) and Appendix 9 (secondary schools).

## **Regional distribution**

Table 6 shows the distribution of ESL index funding to regions for primary and secondary ESL programs.

Region	Primary programs		Secondary	programs	Total programs		
	Number	Funding (\$)	Number	Funding (\$)	Number	Funding (\$)	
WMR	80	3,043,119	26	2,440,119	106	5,483,238	
NMR	93	3,087,887	30	2,344,399	123	5,432,286	
EMR	83	2,143,405	27	2,768,662	110	4,912,067	
SMR	86	3,119,091	32	3,472,334	118	6,591,425	
BSW	4	64,695	3	226,592	7	291,287	
CHW	-	-	-	-	_	-	
LCM	3	51,905	3	120,404	6	172,309	
GNE	4	108,784	4	261,200	8	369,984	
GIP	-	-	-	-	-	-	
Total	353	11,618,886	125	11,633,710	478	23,252,596	

Table 6: ESL index funding by region, government schools, Victoria, 2004

Source: Department of Education & Training 2004

## ESL programs in mainstream schools

There are several possible models for the organisation of ESL programs in mainstream schools. The choice of model depends on factors such as students' age and maturity, length of time in Australia, fluency and literacy in their first and/or other languages, educational background prior to arrival in Australia, migration or refugee experiences, and relative familiarity with English and instruction in English.

Schools used the following broad program types to describe their ESL programs in the annual ESL Survey in 2004:

- **direct intensive instruction** direct intensive ESL teaching in similar-needs or parallel classes in which the ESL teacher uses content from the mainstream program, including transition classes for students who have recently exited from an English language school or centre
- **team teaching** team teaching and/or support teaching where ESL and mainstream teachers plan and teach together
- **other** programs not covered by the above.

## **Programs in primary schools**

A total of 353 primary schools, including nine primary–secondary schools, received ESL index funding or ESL contingency funding in 2004 and were required to complete the 2004 ESL Survey. A copy of the current ESL Survey is available at

 $<\!\!www.sofweb.vic.edu.au/lem/esl/esch.htm \#survey\!\!>\!\!.$ 

As a measure of whole-school planning for ESL, responses indicated that 62.9 per cent of surveyed primary schools reflected the needs of ESL students in a specific way in their school charter, and 39.1 per cent of schools reported that ESL student achievement was reported in their 2003 school annual reports.

On a statewide basis, direct intensive instruction (52.7 per cent) and team teaching (27.3 per cent) were the preferred ESL program types in primary schools. Other program types made up the remaining 20 per cent. Figure 5 shows a breakdown of program types by region.

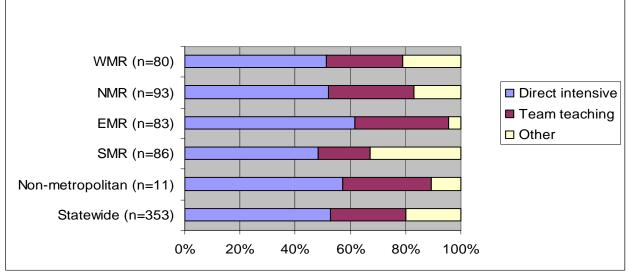
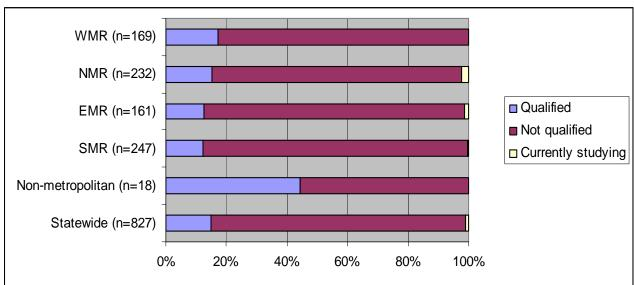


Figure 5: Primary ESL program types, government schools, Victoria, 2004

n = the number of schools with primary ESL programs Source: ESL Survey 2004

## Primary ESL teacher qualifications

Of the 827 teachers involved in delivering primary ESL programs statewide, 14.8 per cent of teachers had a specialist ESL qualification (a slight increase on 2003), 1.0 per cent were studying for an ESL qualification and 84.3 per cent had no specialist ESL qualification. Figure 6 provides a regional breakdown of teachers and their level of ESL qualification working in ESL programs in primary schools. The higher incidence of ESL-qualified primary teachers in ESL programs in non-metropolitan regions compared with metropolitan regions occurred in the context of a relatively small number of ESL teachers (18) in non-metropolitan regions. Nevertheless, where ESL programs existed, non-metropolitan schools were more likely to assign a qualified ESL teacher to the program than metropolitan schools.



# Figure 6: Primary teachers with ESL qualifications or currently undertaking ESL qualifications teaching in ESL programs, government schools, Victoria, 2004

n = the number of teachers working in primary ESL programs

#### Source: ESL Survey 2004

## Programs in secondary schools

A total of 125 secondary schools, including nine primary–secondary schools, received ESL index funding and were required to complete the 2004 ESL Survey.

As a measure of whole-school planning for ESL, responses indicated that 65.6 per cent of surveyed secondary schools reflected the needs of ESL students in a specific way in their school charter, and 67.2 per cent of schools reported that ESL student achievement was reported in their 2003 school annual reports.

On a statewide basis, direct intensive programs accounted for 73.9 per cent of secondary ESL programs, team teaching 18.3 per cent and other program types made up the remaining 7.8 per cent.

Figure 7 shows a percentage breakdown of program types by region. Direct intensive ESL programs were more common in secondary schools than primary schools. This reflected the different teaching contexts of primary and secondary schools.

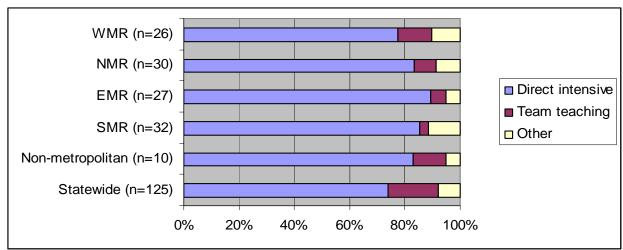


Figure 7: Secondary ESL program types, government schools, Victoria, 2004

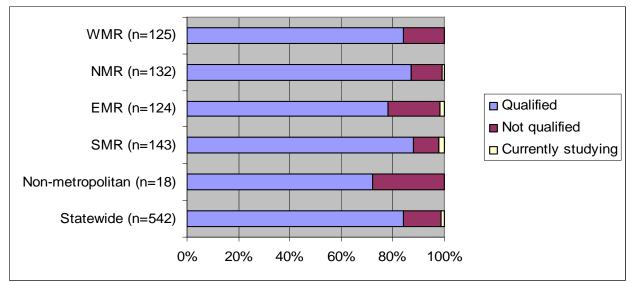
n = the number of schools with secondary ESL programs Source: ESL Survey 2004

## Secondary ESL teacher qualifications

Of the 542 teachers involved in delivering secondary ESL programs statewide, 84.1 per cent of teachers had a specialist ESL qualification, 14.8 per cent did not have an ESL qualification and 0.5 per cent were studying for an ESL qualification.

Figure 8 provides a regional breakdown of teachers and their level of ESL qualification working in ESL programs in secondary schools. Unlike the situation in primary schools, teachers working in ESL programs in metropolitan regions were more likely to be ESL qualified than their primary counterparts.

Figure 8: Secondary teachers with ESL qualifications or currently undertaking ESL qualifications teaching in ESL programs, government schools, Victoria, 2004



n = the number of teachers working in secondary ESL programs Source: ESL Survey 2004

## ESL student types

The 2004 ESL survey requested information on the types of ESL students in ESL programs based on length of time in Australia and previous educational background. Table 7 provides a description of the student types and shows the percentage of students in each of the student types for both primary and secondary programs.

Student type	Primary	Secondary	Overall
	(Per cent)	(Per cent)	(Per cent)
Students in ESL programs who have been in Australia less than two years and started school in Australia with about the same amount of schooling in their first language as their peers had in English	13.2	30.2	17.3
Students in ESL programs who have been in Australia less than two years and started school in Australia at or after normal commencement age with minimal, severely interrupted or no previous formal schooling in any country	5.1	8.8	6.0
Students in ESL programs who have been in Australia more than two years and enrolled in an Australian school less than seven years	81.7	61.0	76.7

Table 7: Types of students in ESL programs, government schools, Victoria, 2004

Source: ESL Survey 2004

## **Multicultural education aides**

More than \$7 million was allocated to government schools in 2004 for the employment of multicultural education aides to assist with communication between the school and parents of students from language backgrounds other than English. They also assist students in the classroom or on a one-to-one basis. The language backgrounds of multicultural education aides reflect the diversity of the student population.

Table 8 indicates that a total of 237.7 EFT multicultural education aide positions were funded in 243 schools in 2004. The majority of multicultural education aides were located in the metropolitan regions. See Appendix 10 for a listing of all schools receiving multicultural education aide funding in 2004.

Region	Number of schools receiving multicultural education aide funding	EFT positions
WMR	48	51.3
NMR	73	66.2
EMR	47	43.5
SMR	52	61.0
BSW	7	5.4
CHW	2	1.0
LCM	5	2.1
GNE	6	5.2
GIP	3	2.0
Total	243	237.7

Table 8: Multicultural education aides by region, government schools, Victoria, 2004

Source: Department of Education & Training 2004

The distribution of multicultural education aides by school type is shown in Table 9.

School type	Number of schools receiving multicultural aide funding	EFT positions
Primary schools	156	101.7
Primary-secondary schools	5	6.8
Secondary colleges	69	101.2
English language schools/centres <sup>1</sup>	10	26.0
Special schools	3	2.0
Total	243	237.7

<sup>1</sup> Includes the Geelong English Language Program and the Shepparton New Arrivals Program Source: Department of Education & Training 2004

## Support for parents and schools

## Interpreting and translating services

Schools with students and families from language backgrounds other than English need to ensure that information relating to school programs and student progress is made available to parents in their first language. To facilitate this, the Department provides schools with access to qualified/accredited interpreters, in line with Victorian Government policy to help Victorians from culturally and linguistically diverse communities deal with government departments and agencies. All schools have been provided with the guidelines and booking forms. Advice on working with interpreters and organising translations, as well as current guidelines and booking forms, are available on the ESL website at <www.sofweb.vic.edu.au/lem/esl/einter.htm>.

See Appendix 11 for a summary listing of all interpreting and translating assignments by language.

## **On-site interpreting services**

Interpreters are available to schools to assist with:

- student enrolments
- parent-teacher interviews
- information dissemination about specific school programs
- individual student issues relating to discipline or welfare, or to assist with an educational assessment.

Training sessions are also available to schools on a fee-for-service basis.

In 2004, a total of 6631 on-site interpreting engagements in 69 languages were provided to 468 schools.

## Telephone interpreting service

A telephone interpreting service is also available for use by schools. This service can be prebooked or provided on demand.

In 2004, a total of 1156 telephone interpreting engagements were provided to 184 schools in 47 languages.

#### Translating services

Translating services are available to schools for the following categories of communication. A word limit is set for each category.

- Key items for newsletters: 500 words
- Notices to parents: 150 words
- Information on program/activity: 250 words.

In 2004, 217 documents were translated into 25 languages for 39 schools.

#### Multilingual notices

Twenty-three commonly used notices have been translated into 21 languages and are available on the ESL web page <www.sofweb.vic.edu.au/lem/esl/multi.htm>. They include notices for parent–teacher meetings, school excursions and camps, fees and levies, Education Maintenance Allowance, preparatory year intakes and medical and health matters.

Other translated material for parents is available at <www.sofweb.vic.edu.au/lem/esl/transmat.htm>.

#### **Professional development**

In 2004, several professional development opportunities were offered to support teachers of ESL learners.

#### ESL workshops

Two workshops, demonstrating practical ESL strategies for the classroom, were organised at LMERC. Sixty-two classroom teachers attended and positive evaluations were received.

Two workshops presented at Blackburn English Language School focused on providing support for teachers of ESL learners with disrupted schooling.

#### Liaison with regions

There was increasing consultation between regional and central staff to develop a strategic plan for the provision of future ESL professional development.

Some regional ESL professional development was advertised on the ESL website and promoted by the ESL team in head office.

#### ESL in the Mainstream

ESL in the Mainstream is a professional development course for ESL and mainstream classroom teachers. Support for regions and schools to run these courses included the provision of updated guidelines and a tutor list. All expressions of interest were forwarded to the appropriate regions.

#### Advice and resources

ESL project officers provided advice and assistance to teachers in the implementation of policies and programs to support ESL learners and the selection and use of text- and web-based resources.

## Appendices

## Appendix 1: ESL publications<sup>1</sup>

## **Key publications**

ESL Companion to the English Curriculum and Standards Framework II (VCAA)

*Teacher Support Material* available on *curriculum@work* <www.eduweb.vic.gov.au/curriculumatwork/Index.htm>

ESL Stage A1: Teacher Support Material for lower primary new arrivals, Years P–2 ESL Stages B1 and BL: Teacher Support Material for primary new arrivals, Years 3–6 ESL Stages A2, B2 and B3: Teacher Support Material for primary post-new arrivals, Years P–6 ESL Stages S1 and S2: Teacher Support Material for secondary new arrivals, Years 7–10 ESL Stages S3 and S4: Teacher Support Material for secondary post-new arrivals, Years 7–10

## Other publications

Beginning ESL: Support material for primary new arrivals

*Beginning ESL – Secondary: Support material for teachers of secondary new arrivals* PDF format is available at <www.sofweb.vic.edu.au/lem/esl/ebegin2.htm>

Case studies of ESL provision in schools in Victoria

*ESL learners in the middle years: Strategies for the mainstream classroom* (video) Support materials are available at <www.sofweb.vic.edu.au/lem/esl/mystrats.htm>

ESL Students in the Early Years: A multimedia resource for teachers of ESL students in the early years (P-2) (CD-ROM)

ESL Study Guide Text Response: Literature

First Language Assessment Tasks (Arabic, Khmer, Somali and Vietnamese)

Language games for ESL students – classroom activities for students learning English as a second  $language^2$ 

*Moving in new directions: Literacy strategies for ESL learners with disrupted schooling* (video) Support materials are available at <www.sofweb.vic.edu.au/lem/esl/esl\_lit.htm>

No English: Don't panic

No English 2: Questions and answers

Not a Matter of Choice: Information about refugees for schools and teachers (video)

The Journey: Teachers' Guide to the Long Room at the Immigration Museum

Where's English?: An interactive multimedia resource for students at the beginning stages of learning English as a second language

See <www.sofweb.vic.edu.au/lem/esl/ecurri.htm> for further information about these publications.

<sup>&</sup>lt;sup>1</sup> Produced by the Department of Education &Training and the VCAA

<sup>&</sup>lt;sup>2</sup> First published in 2004

# Appendix 2: ESL newly arrived students by country of birth and region, government schools, Victoria, 2004

Country of birth	Total	WMR	NMR	EMR	SMR	BSW	СНЖ	LCM	GNE	GIP
Afghanistan	123	5	7	19	92	1	-	-	-	_
Albania	9	_	2	_	_	_	_	_	7	_
Argentina	8	2	1	1	4	-	-	-	-	_
Australia	52	13	20	6	8	_	_	_	5	_
Austria	4	_	_	_	3	1	_	_	-	_
Azerbaijan	2	_	_	_	2	_	_	_	-	_
Bangladesh	9	3	2	1	3	_	_	_	-	-
Belarus	4	1	_	_	1	_	2	_	-	_
Belgium	9	_	_	1	3	_	1	_	4	_
Bolivia	1	_	_	_	_	_	_	1	-	_
Bosnia and Herzegovina	12	5	2	_	4	1	_	_	-	_
Brazil	11	1	2	3	3	1	_	1	-	I
Bulgaria	5	1	2	1	1	_	_	_	-	_
Burma (Myanmar)	16	8	1	7	-	_	_	_	-	_
Burundi	1	_	1	_		_	_	_	-	_
Cambodia	58	2	_	3	53	_	_	-	-	_
Cameroon	5	_	4	1		_	_	_	-	-
Canada	5	3	1	_	1	_	_	_	_	_
Chile	6	3	1	2		_	_	_	-	_
China	409	34	108	154	106	_	3	2	1	1
Chinese Asia (includes Mongolia)	1	_	_	_	1	_	_	_	_	_
Colombia	8	_	2	1	5	_	_	_	_	_
Congo	6	5	1	_	_	_	_	_	_	_
Cook Islands	10	_	1	_	9	_	_	_	_	_
Croatia	19	3	1	_	13	2	_	_	_	_
Cuba	2	_	2	_	_	_	_	_	_	_
Cyprus	5	3	_	1	_	1	_	_	_	_
Czech Republic	4	_	1	1	2	_	_	_	_	_
Denmark	15	1	_	3	8	2	1	_	_	_
Djibouti	1	_	1	_	_	_	_	_	_	_
East Timor	3	_	3	_	-	_	_	_	_	_
Egypt	17	3	3	5	6	_	-	-	_	-
El Salvador	5	-	3	_	2	_	-	-	_	-
England	3	2	_	1		_	_	_	-	-
Eritrea	11	4	5	_	2	_	-	-	_	-
Ethiopia	55	25	10	1	18	_	_	1	_	I
Fiji	42	10	8	15	9	_	_	_	-	-
Finland	9	1	1	_	4	1	1	1	_	I
France	24	1	_	3	17	3	_	_	-	-
Gaza Strip and West Bank	1	-	1	-	1	-	_	_	-	-
Georgia	1	-	_	_	1	_	_	_	-	-
Germany	42	2	5	10	19	3	_	1	2	-
Ghana	5	1	2	2	-	_	_	_	-	-
Greece	8	2	3	_	3	-	_	_	-	
Hong Kong	49	1	6	38	3	-	-	1	_	-
India	197	33	30	57	65	5	1	1	4	1
Indonesia	72	16	16	22	17	1	_	_	-	I

Country of birth	Total	WMR	NMR	EMR	SMR	BSW	СНЖ	LCM	GNE	GIP
Iran	40	5	6	12	13	1	_		3	
		3	101			2				
Iraq	123			-	10	2	_	_	7	_
Israel	29	-	-	3	26	-	_		_	_
Italy	14	2	5	3	2	2	_	-	_	_
Japan	47	4	9	16	16	1	_	1	_	_
Jordan	6	3	1	2	-		_	_	_	_
Kazakhstan	3	-	-	-	3	-	-	_	_	_
Kenya	47	19	4	6	15	3	_	_	_	-
Korea	60	_	4	39	17	_	_	_	_	-
Korea, Democratic People's Republic of (North)	5	_	_	4	1	_	-	_	-	_
Kuwait	2	-	-	-	1	-	-	-	1	-
Kyrgyz Republic	4	-	_	_	4	-	-	-	-	1
Laos	7	_	6	1	_	_	_	_	-	_
Lebanon	23	6	14	_	3	_	-	-	_	_
Liberia	3	-	-	-	3	_	_	-	_	_
Lithuania	3	-	-	3	_	-	_	_	_	_
Macau	1	-	_	-	1	_	_	_	_	_
Macedonia (FYROM)	27	6	16	_	3	_	_	_	2	_
Malawi	6	_	_	_	5	_	1	_	_	_
Malaysia	87	8	8	56	12	_	_	3	_	_
Malta	8	8	_	_	_	_	_	_	_	_
Mauritius	17	2	_	4	11	_	_	_	_	_
Mexico	3	2	_	1	_	_	_	_	_	_
Moldova	1	1	_	_	_	_	_	_	_	_
Mongolia	1	1	_	_	_	_	_	_	_	_
Morocco	2	_	_	2	_	_	_	_	_	_
Mozambique	4	2	_	_	2	_	_	_	_	_
Namibia	1	_	_	1		_	_	_	_	_
Nauru	1	1	_		_	_	_	_	_	_
Nepal	14	3	5	5	1	_	_	_	_	_
Netherlands	6	1	_	4	1	_	_	_	_	_
New Zealand	152	45	29	22	41	_	_	15	_	_
Nigeria	2	-				_	_	-	2	_
Norway	6	_	3	_	3	_	_	_	_	_
Oman	4	_	1	1	2	_	_	_	_	_
Pakistan	40	7	9	5	17	_	2	_	_	_
Panama	1	1				_		_	_	_
Papua New Guinea	13	5	1	2	5					_
Peru	4	4	-		-	_	_	_	_	_
Philippines	207	88	22	25	37	30	_	_	_	5
Poland	18	5	22	1	9					1
Portugal	3	-	2		9 1					-
Romania	10	- 1	1	4	4					_
Russian Federation	27	3	3	4 5	16	-			-	_
Samoa	20	3	5	5	7			- 1	- 4	-
Saudi Arabia	13	3	1	3	6					
Seychelles	1	-		3	0 1					
	26	9	- 5	- 7		- 4			_	_
Singapore				/	1		_	_	_	_
Slovakia	1	-	-	-	1	-	_	_	-	_
Slovenia	1	-	-	1	-	_	_	_	_	_
Solomon Islands	3	-	-	-	3	-	-	-	-	-

Country of birth	Total	WMR	NMR	EMR	SMR	BSW	СНЖ	LCM	GNE	GIP
Somalia	37	8	23	-	6	_	_	-	-	_
South Africa	29	1	1	12	11	1	_	-	-	3
Southern and East Africa	2	2	-	_		-	-	-	-	-
Spain	4	_	2	2	-	_	_	-	-	_
Sri Lanka	93	7	22	23	39	_	-	-	2	_
Sudan	698	274	63	77	272	12	-	-	-	_
Swaziland	1	_	_	_	1	_	-	-	-	_
Sweden	8	2	_	1	5	_	-	-	-	_
Switzerland	9	1	_	_	6	_	_	_	2	_
Syria	8	_	6	_	2	_	-	-	-	_
Taiwan	36	5	4	20	7	_	_	_	-	_
Thailand	56	6	24	11	13	1	1	-	-	_
Tonga	3	_	_	1	-	_	-	2	-	_
Turkey	54	8	35	2	4	_	-	3	2	_
UAE	5	_	2	1	2	_	-	-	-	_
Uganda	2	_	_	_	2	_	-	-	-	_
UK	6	_	_	3	3	_	-	-	-	_
Ukraine	21	1	1	2	16	1	-	-	-	_
Uruguay	1	1	_	_	-	_	-	-	-	_
USA	16	4	2	5	2	-	-	-	-	3
Uzbekistan	1	-	-	-	1	-	-	-	-	_
Vanuatu	1	-	1	-	_	-	-	-	-	_
Venezuela	1	-	_	-	1	-	-	-	-	_
Vietnam	128	59	25	11	29	-	1	3	-	_
Yemen	2	1	1	_	I	-	_	_	-	_
Yugoslavia (FRY)	13	2	-	2	8	1	_	_	-	_
Zimbabwe	16	2	4	2	3	_	4	1	-	-
Total	3762	829	738	772	1225	80	18	38	48	14

Source: New Arrivals Data Collection 2004

# Appendix 3: ESL newly arrived students by eligibility and region, government schools, Victoria, 2004

Eligibility	Total	WMR	NMR	EMR	SMR	BSW	CHW	LCM	GNE	GIP
Eligible	2672	615	516	556	897	35	4	10	33	6
Temporary	1090	214	222	216	328	45	14	28	15	8
Total	3762	829	738	772	1225	80	18	38	48	14

Source: New Arrivals Data Collection 2004

See p. 11 for eligibility criteria

# Appendix 4: ESL newly arrived students by language and region, government schools, Victoria, 2004

Language	Total	WMR	NMR	EMR	SMR	BSW	CHW	LCM	GNE	GIP
Acholi	10	5	5	I	-	-	-	-	-	-
Afghan/Pashto/Pushto	15	_	I	1	14	I	-	I	-	_
Afrikaans	23	1	1	10	8	-	1	-	-	3
Albanian	12	1	4	_	_	-	_	-	7	_
Amharic	31	22	1	1	6	-	-	1	-	-
Arabic	412	61	104	49	178	4	-	-	16	-
Armenian	1	-	-	1	-	-	-	-	-	-
Asante	3	1	2	_	_	-	_	-	-	_
Assyrian/Chaldean	56	2	54	_	_	-	-	-	-	_
Basque	2	-	-	2	-	-	-	-	-	_
Bengali	17	6	3	4	3	-	1	-	-	_
Bisaya	5	2	_	3	_	_	_	_	-	_
Bosnian	3	_	_	_	2	1	_	_	-	_
Bulgarian	4	1	1	1	1	_	_	_	-	_
Burmese	20	5	1	13	_	_	_	_	-	1
Cantonese	119	10	21	63	22	1	1	2	_	_
Catalan	1	_	-	-	_	1	-	-	_	-
Cebuano	3	3	_	_	_	_	_	_	-	_
Chinese undefined	6	_	2	_	_	_	2	2	-	_
Cook Island, Maori	12	_	2	-	10	-	_	-	-	_
Croatian	8	_	1	-	7	_	_	_	-	_
Czech	4	_	1	1	2	_	_	_	-	_
Danish	15	1	-	3	8	2	1	-	-	_
Dutch	16	_	_	8	3	_	1	_	4	_
Farsi/Persian/Dari	156	12	12	33	99	_	_	_	-	_
Fijian	6	2	2	2	_	_	_	-	_	_
Finnish	8	_	1	-	4	1	1	1	-	_
French	44	2	4	8	27	3	_	-	-	_
German	46	1	4	11	25	2	_	1	2	_
Greek	16	4	5	4	3	_	_	_	-	_
Gujarati	14	1	_	10	3	_	_	_	-	_
Hakka	2	2	_	-	_	_	_	_	-	_
Hebrew	31	1	2	1	27	_	_	_	-	_
Hindi	111	17	17	39	35	3	_	_	-	_
Hmong	3	_	2	1	_	-	_	-	-	_
Hokkien	5	_	-	3	2	-	-	-	-	_
Hungarian	4	_	1	1	2	-	_	-	-	_
Icelandic	1	_	1	-	_	-	-	-	_	-
Indonesian	72	17	18	18	18	1	_	_	_	-
Italian	21	4	6	2	5	2		1	2	_
Japanese	46	3	8	15	17	2		1	_	_
Kannada	8	_	I	1	7	1		1	_	_
Khmer	61	2	l	3	56	1		1	_	_
Konkani	7	2	3	_	1	1	_	_	_	-
Korean	66	1	4	43	18	_	-	_	-	_
Kurdish	13	-	13	_	-	_	_	_	-	_
Laotian	2	-	2	_	_	_	_	_	-	-
Lithuanian	1	_	_	1	_	_	_	_	_	_

Language	Total	WMR	NMR	EMR	SMR	BSW	CHW	LCM	GNE	GIP
Macedonian	28	6	17	_	3	_	_	_	2	_
Malay	32	10	6	11	5	_	_	_	_	_
Malayalam	21	5	6	6	2	1	_	_	_	1
Maltese	8	8	_	_	_	_	_	_	_	_
Mandarin	333	26	79	142	83	2	_	_	1	_
Maori	9	2	1	1	5	_	_	_	_	_
Marathi	7	2	_	3	1	_	_	_	1	_
Mauritian Creole	1	_	_	_	1	_	_	_	_	_
Motu	2	_	_	2	_	_	_	_	_	_
Nauruan	1	1	_		_	_	-	_	_	_
Nepali	14	3	5	5	1	_	_	_	_	_
Niue	1		-		1	_	_	_	_	_
Norwegian	3	_	_	_	3	_	-	_	_	_
Oromo	13	1	7	_	5	_	_	_	_	_
Other African	460	236	18	47	145	11	1	_	2	_
Other Burman	1		-	1				_	_	
Other Chinese	135	- 11	24	75	23	_	_	2		
Other Eastern Asian	3	3	- 24		- 25		_		_	
Other Hmong	2	-	2			-	-	-	_	
Other Iberian Romance	1				- 1		_		_	
Other Indo-Aryan	1		1		I		_		_	
Other Iranic	3		1		- 1	- 1	-		_	
Other Middle Eastern/North	3	_	1		1	1				
African	1	_	1	_	_	_	_	_	_	_
Other Turkish/Central Asian	3	1	_	_	2	_	_	_	_	_
Papuan Languages	1	1	_	_	_	_	_	_	_	_
Polish	20	7	2	1	9	_	_	_	_	1
Portuguese	15	2	4	3	4	1	_	1	_	
Punjabi	34	3	10	6	10	1	_	1	3	_
Romanian	9	1	1	3	4		_		_	_
Russian	67	5	3	11	45	1	2	_	_	_
Samoan	88	27	22	_	27			8	4	
Serbian	37	11	2	1	20	3	_	-	-	
Shona	15	2	4	2	3		4	_	_	_
Sindhi	1			1	-	_	-	_	_	_
Sinhalese	80	6	19	20	33	_	_		2	_
Slovenian	1	-	-	1		_	_	_		_
Somali	58	20	31	-	7	_	_	_	_	_
Spanish	45	14	12	5	13	_	_	1	_	_
Swahili	17	6	2	-	6	3	_	-	_	_
Swedish	8	2		1	5	-	_	_	_	
Tagalog	193	<u>∠</u> 81	21	21	36	29	_		_	5
Tamil	51	7	6	8	29	23	_	_		-
Telugu	22	1	4	10	6	1				_
Tetum	3	-	3	- 10	-	-			_	
Thai	49	- 6	22	10	9	- 1	- 1		_	
Tigrinya	30	21	5	-	9	-	-		_	
Tok Pisin	12	4	5 1		4		_		_	_
	25	8	4	2	1			- 10		
Tongan Turkish	69	8 12	4	2	3	-	-	3	- 2	
Ukrainian	5	12	40	2 1	3	1				
Urdu	32	1	11	1	2 11	-	- 2	-	-	

Language	Total	WMR	NMR	EMR	SMR	BSW	CHW	LCM	GNE	GIP
Vietnamese	145	67	26	12	33	-	1	3	-	3
Wu	1	-	-	1	-	-	-	-	-	-
Zulu	4	-	_	-	3	-	-	1	-	-
Total	3762	829	738	772	1225	80	18	38	48	14

Source: New Arrivals Data Collection 2004

English language school/centre (region)	Principal/ coordinator	Telephone number	Fax number	Address	P/S <sup>1</sup>
English language	schools				
Blackburn (EMR)	Robert Colla	(03) 9803 4022	(03) 9802 4806	120 Eley Road Burwood East 3151	P, S
Collingwood (NMR)	Laima Novackis	(03) 9419 7633	(03) 9419 0698	19 Cambridge Street Collingwood 3066	P, S
Noble Park (SMR)	Enza Calabro	(03) 9546 9578	(03) 9558 5683	21–35 Thomas Street Noble Park 3174	P, S
Western (WMR)	Yolette De Zilwa	(03) 9311 9325	(03) 9312 5410	46 South Road Braybrook 3019	P, S
Primary English la	nguage centre				
Springvale (SMR)	Mark Melican	(03) 9548 3496	(03) 9546 9694	355A Springvale Road Springvale 3171	Р
Secondary English	n language centres	S		·	
Broadmeadows (NMR)	Christine Pipka	(03) 9309 1488	(03) 9302 1336	Belfast Street Broadmeadows 3047	S
Brunswick (NMR)	Paul Hoban	(03) 9380 6889	(03) 9381 2756	47 Dawson Street Brunswick 3056	S
Glen Eira (SMR)	Kamal Monsour	(03) 9572 5877	(03) 9571 0079	76 Booran Road Caulfield 3162	S
Westall (SMR)	Eva Kesidis	(03) 9546 1732	(03) 9547 5785	Rosebank Avenue Clayton South 3169	S
Non-metropolitan	programs				
Geelong (BSW)	Peter Macer 0419 870 439	(03) 5278 3548	(03) 5278 4418	Barton Street Bell Park 3215	P, S
Shepparton (GNE)	Alan McLean	(03) 5821 4322	(03) 5821 5595	31–71 Hawdon Street Shepparton 3630	P, S

## Appendix 5: English language schools and centres, Victoria, 2004

<sup>1</sup> Primary (P), Secondary (S)

# Appendix 6: Location of intensive outposting and visiting outposting programs, government schools, Victoria, 2004

Intensiv	ve outposting program	Term 1	Term 2	Term 3	Term 4
Collingw	ood English Language School				
5186	Bethal Primary School				
5227	Meadow Heights Primary School				
6240	Merrilands Primary School				
2837	Moreland Primary School				
4764	Preston North East Primary School				
3960	Reservoir Primary School				
4993	Upfield Primary School				
Noble Pa	rk English Language School				·
2897	Carnegie Primary School				
3820	Caulfield Junior College				
5292	Coral Park Primary School				
1403	Dandenong Primary School				
4810	Dandenong South Primary School				
4217	Dandenong West Primary School				
4771	Lyndale Primary School				
1896	Stonnington Primary School				
5294	Thomas Mitchell Primary School				
Western	English Language School				·
2374	Kensington Primary School				
2969	St Albans Primary School				
Springva	le English Language Centre				
4723	Dandenong North Primary School				
3703	Glen Huntly Primary School				
Intensive	outposting locations per term	16	17	18	18
Total inte	ensive outposting locations				69

Visiting outposting program		Term 1	Term 2	Term 3	Term 4
Blackburn English Language School					
5428	Amsleigh Park Primary School				
4813	Beverley Hills Primary School				
5193	Billanook Primary School				
3572	Canterbury Primary School				
734	Clayton North Primary School				
1992	Croydon North Primary School				
5454	Doncaster Gardens Primary School				
197	Doncaster Primary School				
5425	Glen Waverley Primary School				
5212	Milgate Primary School				
2904	Mitcham Primary School				
5059	Mooroolbark East Primary School				
5416	Parkhill Primary School				
4937	Pembroke Primary School				
1028	Scoresby Primary School				

Visiting	outposting program	Term 1	Term 2	Term 3	Term 4
5168	Serpell Primary School				
3476	Warranwood Primary School				
Collingw	ood English Language School	·		•	
5453	Belle Vue Park Primary School				
4875	Broadmeadows Primary School				
5029	Broadmeadows West Primary School				
5034	Cambellfield Heights Primary School				
4833	Campmeadows Primary School				
4952	Coolaroo South Primary School				
3118	Glenroy Primary School				
4976	Lalor East Primary School				
5035	Lalor North Primary School				
5452	Meadowbank Primary School				
5325	Mill Park Heights Primary School				
4876	Moomba Park Primary School				
3806	Penders Grove Primary School				
1915	Plenty Parklands Primary School				
4686	Reservoir East Primary School				
4568	Rosanna Primary School				
Noble Pa	rk English Language School				
5005	Ballam Park Primary School				
4318	Bentleigh West Primary School				
1542	Brighton Primary School				
3613	Carrum Downs Primary School				
3385	Carrum Primary School				
3820	Caulfield Junior College				
4315	Caulfield South Primary School				
3790	Edithvale Primary School				
1464	Frankston Primary School				
3897	Gardenvale Primary School				
5418	Kananook Primary School				
846	Mordialloc Primary School				
4780	Overport Primary School				
5190	Patterson Lakes Primary School				
1479	St Kilda Primary School				
	English Language School				
5287	Altona Green Primary School				
4931	Altona North Primary School				
4812	Avondale Primary School				
5254	Bellbridge Primary School				
5486	Boardwalk Primary School				
5312	Cambridge Primary School				
5084	Deer Park North Primary School				
5032	Deer Park West Primary School				
4015	Essendon North Primary School				
483	Essendon Primary School				
5187	Glen Orden Primary School				
4877	Keilor Heights Primary School				
5374	Laverton Plains Primary School				

Visiting	outposting program	Term 1	Term 2	Term 3	Term 4
5297	Mackellar Primary School				
5091	Manorvale Primary School				
430	Melton Primary School				
4969	Milleara Primary School				
5336	Monmia Primary School				
5002	Mossfiel Primary School				
113	Newport Lakes Primary School				
4159	Point Cook Primary School				
5337	Seabrook Primary School				
4440	Seaholme Primary School				
5258	Taylors Lakes Primary School				
8783	The Grange P–12 College				
4852	Tullamarine Primary School				
649	Werribee Primary School				
5365	Westgrove Primary School				
5049	Woodville Primary School				
Springva	le English Language Centre				
4712	Coatesville Primary School				
5072	Fountain Gate Primary School				
244	Hallam Primary School				
4366	McKinnon Primary School				
4687	Tucker Road Primary School Bentleigh				
4778	Valkstone Primary School				
Visiting outposting locations per term		49	52	54	56
Total visiting outposting locations					211

Appendix 7: ESL index funding levels, government schools, Victoria, 2004

Sector	Index level	Description	Weighting	Rate (\$)
Primary	1	All ESL students not included in levels 2–4, Years P–6	1.00	286
	2	1-<3 years in an Australian school, Years 2-6	1.29	369
	3	<1 year in an Australian school, Years P-4	1.61	461
	4	<1 year in an Australian school, Years 5–6	2.03	581
Secondary	5	3-<7 years in an Australian school, Years 7-12	2.89	827
	6	1-<3 years in an Australian school, Years 7-12	7.18	2055
	7	<1 year in an Australian school, Years 7–12	14.34	4104

Schools are required to reach a threshold before funding applies. In 2004, threshold levels were \$9500 for primary schools and \$20,000 for secondary colleges.

## Appendix 8: Government primary schools receiving ESL index funding, Victoria, 2004

	,		
Western	Metropolitan Region	4877	Keilor Heights Primary School
4220	Aberfeldie Primary School	2374	Kensington Primary School
5179	Albanvale Primary School	5236	Kings Park Primary School
4855	Albion North Primary School	3988	Kingsville Primary School
4265	Albion Primary School	5374	Laverton Plains Primary School
5408	Altona Gate Primary School	2857	Laverton Primary School
5287	Altona Green Primary School	5297	Mackellar Primary School
5172	Altona Meadows Primary School	5036	Melton West Primary School
4931	Altona North Primary School	4969	Milleara Primary School
3923	Altona Primary School	5336	Monmia Primary School
4848	Ardeer Primary School	2901	Moonee Ponds West Primary School
5064	Ardeer South Primary School	5002	Mossfiel Primary School
2608	Ascot Vale Primary School	5139	Movelle Primary School
4025	Ascot Vale West Primary School	113	Newport Lakes Primary School
4812	Avondale Primary School	5410	Niddrie Primary School
5254	Bellbridge Primary School	1402	North Melbourne Primary School
5486	Boardwalk Primary School	5337	Seabrook Primary School
1102	Braybrook Primary School	4741	St Albans East Primary School
5102	Calder Rise Primary School	4948	St Albans Heights Primary School
5312	Cambridge Primary School	5118	St Albans Meadows Primary School
2605	Carlton Gardens Primary School	4811	St Albans North Primary School
4980	Carlton Primary School	2969	St Albans Primary School
5483	Caroline Springs College	4945	St Albans South Primary School
5068	Debney Meadows Primary School	5047	Stevensville Primary School
5084	Deer Park North Primary School	4821	Strathmore North Primary School
1434	Deer Park Primary School	4612	Strathmore Primary School
5032	Deer Park West Primary School	4645	Sunshine East Primary School
5315	Derrimut Heath Primary School	4744	Sunshine Heights Primary School
5450	Dinjerra Primary School	4745	Sunshine North Primary School
4805	Eastona Park Primary School	3113	Sunshine Primary School
4015	Essendon North Primary School	4818	Sunvale Primary School
483	Essendon Primary School	3559	Sydenham–Hillside Primary School
250	Flemington Primary School	5258	Taylors Lakes Primary School
1912	Footscray City Primary School	8783	The Grange P–12 College
4160	Footscray North Primary School	5343	Thomas Chirnside Primary School
253	Footscray Primary School	4852	Tullamarine Primary School
3890	Footscray West Primary School	4788	Wembley Primary School
5187	Glen Orden Primary School	5365	Westgrove Primary School
5050	Glengala/Sunshine West Primary School	5049	Woodville Primary School
4665	Hobsons Bay Primary School	2832	Yarraville West Primary School
5242	Keilor Downs Primary School		

Northern	n Metropolitan Region
1886	Abbotsford Primary School
5184	Apollo Parkways Primary School
4309	Bell Primary School
5453	Belle Vue Park Primary School
4656	Bellfield Primary School
5186	Bethal Primary School
4875	Broadmeadows Primary School
5029	Broadmeadows West Primary School
3179	Brunswick East Primary School
3585	Brunswick North Primary School
4399	Brunswick North West Primary School
4304	Brunswick South West Primary School
4917	Burbank Primary School
5034	Campbellfield Heights Primary School
4833	Campmeadows Primary School
1360	Clifton Hill Primary School
4543	Coburg North Primary School
484	Coburg Primary School
3941	Coburg West Primary School
6212	Collingwood College
4952	Coolaroo South Primary School
4770	Craigieburn Primary School
5243	Craigieburn South Primary School
4933	Dallas North Primary School
4900	Dallas Primary School
1477	Epping Primary School
2711	Fairfield Primary School
3590	Fawkner Primary School
5244	Findon Primary School
1490	Fitzroy North Primary School
450	Fitzroy Primary School
5007	Gladstone Park Primary School
5093	Gladstone Views Primary School
4782	Glenroy North Primary School
3118	Glenroy Primary School
4809	Glenroy West Primary School
5128	Greenbrook Primary School
890	Greenvale Primary School
4267	Haig Street Primary School
294	Heidelberg Primary School
2436	Ivanhoe Primary School
4739	Keon Park Primary School
4845	Kingsbury Primary School

4976	Lalor East Primary School
5035	Lalor North Primary School
5003	Lalor Park Primary School
4709	Lalor Primary School
5074	Lalor West Primary School
6242	Macleod College
5227	Meadow Heights Primary School
5452	Meadowbank Primary School
5098	Meadowfair North Primary School
5286	Meadowglen Primary School
6240	Merrilands College
5325	Mill Park Heights Primary School
5160	Mill Park Primary School
4876	Moomba Park Primary School
6244	Moreland City College
2837	Moreland Primary School
4646	Newlands Primary School
1401	Northcote Primary School
5411	Olympic Village Primary School
4731	Pascoe Vale North Primary School
3081	Pascoe Vale Primary School
4704	Pascoe Vale South Primary School
3806	Penders Grove Primary School
1915	Plenty Parklands Primary School
4316	Preston East Primary School
4764	Preston North East Primary School
1494	Preston Primary School
824	Preston South Primary School
3885	Preston West Primary School
2955	Princes Hill Primary School
4686	Reservoir East Primary School
3960	Reservoir Primary School
4711	Reservoir West Primary School
5044	Richmond West Primary School
4568	Rosanna Primary School
5443	Roxburgh Homestead Primary School
5485	Roxburgh Park Primary School
4956	Ruthven Primary School
4827	Thomastown East Primary School
5134	Thomastown Meadows Primary School
631	Thomastown Primary School
4999	Thomastown West Primary School
4993	Upfield Primary School
3139	Wales Street Primary School

4988	Watsonia North Primary School
4158	Westbreen Primary School
4177	Westgarth Primary School
982	Westmeadows Primary School
5342	Willmott Park Primary School
5271	Yarra Primary School
Eastern	Metropolitan Region
5427	Albany Rise Primary School
5428	Amsleigh Park Primary School
4844	Antonio Park Primary School
4317	Ashburton Primary School
2948	Auburn Primary School
4638	Balwyn North Primary School
1026	Balwyn Primary School
4143	Bayswater North Primary School
4973	Bayswater South Primary School
4733	Belle Vue Primary School
4813	Beverley Hills Primary School
4991	Birralee Primary School
2923	Blackburn Primary School
5288	Boroondara Park Primary School
4717	Box Hill North Primary School
5038	Brandon Park Primary School
454	Burwood East Primary School
4932	Burwood Heights Primary School
888	Camberwell Primary School
5111	Camelot Rise Primary School
5426	Carrington Primary School
734	Clayton North Primary School
3680	Deepdene Primary School
5019	Donburn Primary School
5454	Doncaster Gardens Primary School
197	Doncaster Primary School
4903	Essex Heights Primary School
5425	Glen Waverley Primary School
5436	Glen Waverley South Primary School
5010	Glendal Primary School
1508	Glenferrie Primary School
5478	Great Ryrie Primary School
4694	Greythorn Primary School
4055	Hartwell Primary School
293	Hawthorn West Primary School
5345	Heany Park Primary School
4986	Highvale Primary School

4716	Huntingdale Primary School
5176	Jells Park Primary School
5295	Karoo Primary School
4816	Kerrimuir Primary School
3161	Kew East Primary School
1075	Kew Primary School
5234	Knox Gardens Primary School
4863	Laburnum Primary School
5113	Livingstone Primary School
4940	Manningham Park Primary School
5212	Milgate Primary School
2904	Mitcham Primary School
4951	Monash Primary School
3943	Mont Albert Primary School
4923	Mount View Primary School
5430	Mount Waverley North Primary School
3432	Mount Waverley Primary School
2172	Mulgrave Primary School
4190	Nunawading Primary School
1601	Oakleigh Primary School
4823	Oakleigh South Primary School
4715	Old Orchard Primary School
5285	Orchard Grove Primary School
5281	Park Ridge Primary School
5416	Parkhill Primary School
4881	Parkmore Primary School
4874	Pinewood Primary School
5431	Rangeview Primary School
5131	Regency Park Primary School
5419	Roberts McCubbin Primary School
5000	Rowville Primary School
1028	Scoresby Primary School
5168	Serpell Primary School
4832	Sussex Heights Primary School
4924	Syndal South Primary School
5004	Templestowe Heights Primary School
5129	Templestowe Park Primary School
4985	Templestowe Valley Primary School
5196	Templeton Primary School
1022	Vermont Primary School
4582	Wantirna South Primary School
3841	Wattle Park Primary School
5105	Waverley Meadows Primary School
5157	Weeden Heights Primary School

5094	Wheelers Hill Primary School
5094 5429	Yawarra Primary School
• •	•
1181	n Metropolitan Region Albert Park Primary School
	,
5301	Aspendale Gardens Primary School
4318	Bentleigh West Primary School
5213 5308	Berwick Lodge Primary School
	Brentwood Park Primary School
1542	Brighton Primary School
2897 5435	Carnegie Primary School
3820	Carwatha College P–12
	Caulfield Junior College
4315	Caulfield South Primary School
5231	Chalcot Lodge Primary School
4941	Chandler Primary School
3341	Chelsea Heights Primary School
4754	Cheltenham East Primary School
84	Cheltenham Primary School
3336	Clarinda Primary School
4747	Clayton Primary School
4384	Clayton South Primary School
4712	Coatesville Primary School
5108	Coomoora Primary School
5292	Coral Park Primary School
5371	Courtenay Gardens Primary School
5189	Cranbourne West Primary School
4723	Dandenong North Primary School
1403	Dandenong Primary School
4810	Dandenong South Primary School
4217	Dandenong West Primary School
4257	Dingley Primary School
5424	Doveton Heights Primary School
4921	Doveton North Primary School
4837	East Bentleigh Primary School
3790	Edithvale Primary School
5116	Eumemmerring Primary School
5072	Fountain Gate Primary School
1464	Frankston Primary School
3897	Gardenvale Primary School
3703	Glen Huntly Primary School
4891	Greenslopes Primary School
244	Hallam Primary School
4407	Hallam Valley Primary School
4062	Hampton Park Primary School

4730	Harrisfield Primary School
4802	Heatherhill Primary School
5136	James Cook Primary School
5192	Keysborough Park Primary School
5350	Kilberry Valley Primary School
5422	Le Page Primary School
4771	Lyndale Primary School
1604	Malvern Central School
2586	Malvern Primary School
5103	Maralinga Primary School
5293	Maramba Primary School
4366	McKinnon Primary School
2950	Mentone Primary School
1111	Moorabbin Primary School
5205	Mossgiel Park Primary School
3449	Murrumbeena Primary School
8839	Narre Warren South P-12 College
3675	Noble Park Primary School
4856	Oakwood Park Primary School
5363	Oatlands Primary School
5190	Patterson Lakes Primary School
2932	Port Melbourne Primary School
4087	Ripponlea Primary School
5130	River Gum Primary School
5087	Rosewood Downs Primary School
5313	Rowellyn Park Primary School
5120	Silverton Primary School
583	South Yarra Primary School
5235	Southern Cross Primary School
4859	Southvale Primary School
5070	Spring Valley Primary School
5373	Springvale Heights Primary School
3507	Springvale Primary School
5015	Springvale South Primary School
4966	Springvale West Primary School
1479	St Kilda Primary School
1896	Stonnington Primary School
5294	Thomas Mitchell Primary School
3016	Toorak Primary School
4687	Tucker Road Bentleigh Primary School
4778	Valkstone Primary School
5055	Wallarano Primary School
4851	Westall Primary School
4989	Wooranna Park Primary School

4807	Yarraman Park Primary School
------	------------------------------

### Barwon South Western Region

- 4962 Bell Park North Primary School
- 4927 Corio South Primary School
- 4880 Norlane West Primary School
- 4867 Rollins Primary School

### Loddon Campaspe Mallee Region

- 2915 Mildura Primary School
- 5346 Ranfurly Primary School

6251 Robinvale Consolidated School

### **Goulburn North Eastern Region**

- 4742 Bourchier Street Primary School Shepparton
- 6209 Cobram Primary School
- 4666 St Georges Road Primary School Shepparton
- 4943 Wilmot Road Primary School Shepparton

# Appendix 9: Government secondary schools receiving ESL index funding, Victoria, 2004

runun	ig, victoria, 2004
Western	Metropolitan Region
7510	Altona Secondary College
8800	Bayside Secondary College
7645	Braybrook College
7340	Brimbank College
7670	Buckley Park College
8799	Copperfield College
7763	Debney Park Secondary College
7764	Deer Park Secondary College
8806	Essendon East Keilor District College
8836	Footscray City College
7402	Galvin Park Secondary College
7841	Gilmore College For Girls
8710	Hoppers Crossing Secondary College
7942	Kealba Secondary College
8715	Keilor Downs Secondary College
7988	Laverton Secondary College
8015	Maribyrnong Secondary College
7275	Niddrie Secondary College
8330	St Albans Secondary College
8345	Strathmore Secondary College
8790	Sunshine College
8787	Taylors Lakes Secondary College
8783	The Grange P–12 College
8405	University High School
8465	Werribee Secondary College
8475	Williamstown High School
Northern	Metropolitan Region
8721	Banksia Secondary College
8805	Box Forest Secondary College
7660	Broadmeadows Secondary College
8807	Brunswick Secondary College
7874	Bundoora Secondary College
6212	Collingwood College
8705	Craigieburn Secondary College
7813	Epping Secondary College
8472	Erinbank Secondary College
7825	Fawkner Secondary College
7858	Gladstone Park Secondary College
7061	Hillcrest Secondary College
7980	Lakeside Secondary College
7986	Lalor North Secondary College

7985	Lalor Secondary College
6242	Macleod College
8819	Melbourne Girls College
6240	Merrilands College
8775	Mill Park Secondary College
6244	Moreland City College
8180	Northcote High School
8227	Pascoe Vale Girls Secondary College
7217	Peter Lalor Secondary College
8240	Preston Girls Secondary College
8245	Princes Hill Secondary College
8708	Reservoir District Secondary College
8407	Roxburgh College
8383	Thomastown Secondary College
8797	Thornbury Darebin Secondary College
8812	Viewbank College
Eastern	Metropolitan Region
8743	Ashwood Secondary College
7550	Balwyn High School
7610	Blackburn High School
7635	Box Hill High School
7647	Brentwood Secondary College
7680	Camberwell High School
7690	Canterbury Girls Secondary College
7776	Doncaster Secondary College
7773	East Doncaster Secondary College
8724	Forest Hill College
8808	Glen Waverley Secondary College
7934	Hawthorn Secondary College
7918	Highvale Secondary College
7950	Kew High School
7954	Koonung Secondary College
8017	Maroondah Secondary College
8064	Monash Secondary College
8105	Mount Waverley Secondary College
8744	Mullauna Secondary College
8270	Ringwood Secondary College
8734	Rowville Secondary College
8801	South Oakleigh Secondary College
8823	Templestowe College
8420	Vermont Secondary College
8428	Wantirna College

8462	Wellington Secondary College
8474	Wheelers Hill Secondary College
Souther	n Metropolitan Region
8733	Albert Park College
7255	Bentleigh Secondary College
7650	Brighton Secondary College
5435	Carwatha College P–12
7712	Chandler Secondary College
7720	Cheltenham Secondary College
7723	Cleeland Secondary College
8326	Coomoora Secondary College
7747	Cranbourne Secondary College
7760	Dandenong High School
7120	Doveton Secondary College
7810	Elwood College
8496	Eumemmerring Secondary College
7850	Frankston High School
8704	Glen Eira College
8709	Hampton Park Secondary College
7903	Heatherhill Secondary College
8835	Karingal Park Secondary College
8000	Lyndale Secondary College
8135	Mac Robertson Girls High School
8125	McKinnon Secondary College

- 8025 Melbourne High School
- 8809 Monterey Secondary College
- 8075 Mordialloc College
- 8102 Mount Eliza Secondary College
- 8813 Noble Park Secondary College
- 8225 Parkdale Secondary College
- 8725 Patterson River Secondary College
- 8290 Rosebud Secondary College
- 8739 Sandringham College
- 8325 Springvale Secondary College
- 8470 Westall Secondary College

#### **Barwon South Western Region**

- 7585 Belmont High School
- 7856 North Geelong Secondary College
- 8811 Warrnambool Secondary College

#### Loddon Campaspe Mallee Region

- 7595 Bendigo Senior Secondary College
- 7250 Chaffey Secondary College
- 7405 Weeroona College Bendigo

#### **Goulburn North Eastern Region**

- 7725 Cobram Secondary College
- 7331 McGuire College
- 7420 Mitchell Secondary College Wodonga
- 8320 Shepparton High School

# Appendix 10: Government schools receiving multicultural education aide funding, Victoria, 2004

Western	Metropolitan Region
4855	Albion North Primary School
5408	Altona Gate Primary School
4931	Altona North Primary School
7510	Altona Secondary College
5064	Ardeer South Primary School
8800	Bayside Secondary College
7645	Braybrook College
1102	Braybrook Primary School
4980	Carlton Primary School
8799	Copperfield College
5068	Debney Meadows Primary School
7763	Debney Park Secondary College
5084	Deer Park North Primary School
1434	Deer Park Primary School
5450	Dinjerra Primary School
4805	Eastona Park Primary School
8836	Footscray City College
1912	Footscray City Primary School
4160	Footscray North Primary School
253	Footscray Primary School
3890	Footscray West Primary School
7841	Gilmore College for Girls
4665	Hobsons Bay Primary School
8715	Keilor Downs Secondary College
2374	Kensington Primary School
5236	Kings Park Primary School
3988	Kingsville Primary School
8015	Maribyrnong Secondary College
5336	Monmia Primary School
5139	Movelle Primary School
113	Newport Lakes Primary School
1402	North Melbourne Primary School
4741	St Albans East Primary School
4948	St Albans Heights Primary School
5118	St Albans Meadows Primary School
2969	St Albans Primary School
8330	St Albans Secondary College
4945	St Albans South Primary School
5047	Stevensville Primary School
8790	Sunshine College
4645	Sunshine East Primary School

4744	Sunshine Heights Primary School
4745	Sunshine North Primary School
8405	University High School
4788	Wembley Primary School
8838	Western English Language School
8475	Williamstown High School
2832	Yarraville West Primary School
Northern	Metropolitan Region
1886	Abbotsford Primary School
8721	Banksia Secondary College
4309	Bell Primary School
5453	Belle Vue Park Primary School
5186	Bethal Primary School
8805	Box Forest Secondary College
17660	Broadmeadows English Language Centre
7660	Broadmeadows Secondary College
3179	Brunswick East Primary School
18807	Brunswick English Language Centre
3585	Brunswick North Primary School
8807	Brunswick Secondary College
5034	Campbellfield Heights Primary School
1360	Clifton Hill Primary School
4543	Coburg North Primary School
484	Coburg Primary School
3941	Coburg West Primary School
6212	Collingwood College
8748	Collingwood English Language School
4952	Coolaroo South Primary School
4933	Dallas North Primary School
4900	Dallas Primary School
7813	Epping Secondary College
2711	Fairfield Primary School
3590	Fawkner Primary School
450	Fitzroy Primary School
5260	Glen Katherine Primary School
4782	Glenroy North Primary School
4267	Haig Street Primary School
4845	Kingsbury Primary School
7980	Lakeside Secondary College
5035	Lalor North Primary School
7986	Lalor North Secondary College
5003	Lalor Park Primary School

4709	Lalor Primary School	4973	Bayswa
7985	Lalor Secondary College	5039	Bayswa
5074	Lalor West Primary School	4675	Belmore
5227	Meadow Heights Primary School	8747	Blackbu
5452	Meadowbank Primary School	7635	Box Hill
8819	Melbourne Girls College	454	Burwoo
6240	Merrilands College	5225	Burwoo
6244	Moreland City College	4000	School
2837	Moreland Primary School	4932	Burwoo
4646	Newlands Primary School	888	Cambe
3618	Norris Bank Primary School	4840	Clayton
8180	Northcote High School	7755	Croydo
1401	Northcote Primary School	3680	Deepde
8227	Pascoe Vale Girls Secondary College	5454	Doncas
4731	Pascoe Vale North Primary School	7776	Doncas
3806	Penders Grove Primary School	8724	Forest H
4316	Preston East Primary School	8808	Glen W
8240	Preston Girls Secondary College	5010	Glendal
4764	Preston North East Primary School	5345	Heany I
1494	Preston Primary School	4176	Hughes
824	Preston South Primary School	4716	Hunting
3885	Preston West Primary School	5295	Karoo F
8245	Princes Hill Secondary College	4816	Kerrimu
8708	Reservoir District Secondary College	7950	Kew Hig
4686	Reservoir East Primary School	7954	Koonun
3960	Reservoir Primary School	1866	Lysterfie
5269	Richmond Primary School	5212	Milgate
5044	Richmond West Primary School	4923	Mount \
8407	Roxburgh College	8105	Mount \
4956	Ruthven Primary School	8744	Mullaun
5134	Thomastown Meadows Primary School	4190	Nunawa
631	Thomastown Primary School	1601	Oakleig
8383	Thomastown Secondary College	5285	Orchard
4999	Thomastown West Primary School	5281	Park Ri
8797	Thornbury Darebin Secondary College	5416	Parkhill
3889	Thornbury Primary School	8734	Rowville
3139	Wales Street Primary School	5168	Serpell
4177	Westgarth Primary School	8801	South C
5271	Yarra Primary School	4832	Sussex
	Metropolitan Region	8823	Temple
5427	Albany Rise Primary School	8428	Wantirn
5428	Amsleigh Park Primary School	8462	Welling
5428 5097	Ashwood School	8474	Wheele
7550	Balwyn High School		
	, .		
4638	Balwyn North Primary School		

4973	Bayswater South Primary School
5039	Bayswater West Primary School
4675	Belmore School
8747	Blackburn English Language School
7635	Box Hill High School
454	Burwood East Primary School
5225	Burwood East Special Developmental School
4932	Burwood Heights Primary School
888	Camberwell Primary School
4840	Clayton West Primary School
7755	Croydon Secondary College
3680	Deepdene Primary School
5454	Doncaster Gardens Primary School
7776	Doncaster Secondary College
8724	Forest Hill College
8808	Glen Waverley Secondary College
5010	Glendal Primary School
5345	Heany Park Primary School
4176	Hughesdale Primary School
4716	Huntingdale Primary School
5295	Karoo Primary School
4816	Kerrimuir Primary School
7950	Kew High School
7954	Koonung Secondary College
1866	Lysterfield Primary School
5212	Milgate Primary School
4923	Mount View Primary School
8105	Mount Waverley Secondary College
8744	Mullauna Secondary College
4190	Nunawading Primary School
1601	Oakleigh Primary School
5285	Orchard Grove Primary School
5281	Park Ridge Primary School
5416	Parkhill Primary School
8734	Rowville Secondary College
5168	Serpell Primary School
8801	South Oakleigh Secondary College
4832	Sussex Heights Primary School
8823	Templestowe College
8428	Wantirna College
8462	Wellington Secondary College
8474	Wheelers Hill Secondary College

Souther	n Metropolitan Region
8733	Albert Park College
1181	Albert Park Primary School
7255	Bentleigh Secondary College
5435	Carwatha College P-12
3820	Caulfield Junior College
4941	Chandler Primary School
7712	Chandler Secondary College
3336	Clarinda Primary School
4384	Clayton South Primary School
7723	Cleeland Secondary College
4712	Coatesville Primary School
5108	Coomoora Primary School
8326	Coomoora Secondary College
7760	Dandenong High School
4723	Dandenong North Primary School
4810	Dandenong South Primary School
4217	Dandenong West Primary School
5424	Doveton Heights Primary School
4921	Doveton North Primary School
7810	Elwood College
3942	Elwood Primary School
5116	Eumemmerring Primary School
8704	Glen Eira College
18704	Glen Eira English Language Centre
4730	Harrisfield Primary School
4802	Heatherhill Primary School
7903	Heatherhill Secondary College
5422	Le Page Primary School
4771	Lyndale Primary School
8000	Lyndale Secondary College
5103	Maralinga Primary School
8749	Noble Park English Language School
3675	Noble Park Primary School
8813	Noble Park Secondary College
2932	Port Melbourne Primary School
5120	Silverton Primary School
5235	Southern Cross Primary School
4859	Southvale Primary School
5070	Spring Valley Primary School
13507	Springvale English Language Centre

5373	Springvale Heights Primary School
3507	Springvale Primary School
8325	Springvale Secondary College
5015	Springvale South Primary School
4966	Springvale West Primary School
1479	St Kilda Primary School
1896	Stonnington Primary School
5055	Wallarano Primary School
18470	Westall English Language Centre
4851	Westall Primary School
8470	Westall Secondary College
4807	Yarraman Park Primary School
Barwon	South Western Region
4962	Bell Park North Primary School
4927	Corio South Primary School
14962	Geelong English Language Program
8175	Norlane High School
4880	Norlane West Primary School
7856	North Geelong Secondary College
8820	Western Heights Secondary College
Central I	Highlands Wimmera Region
7540	Ballarat High School
7540 8818	Ballarat High School Horsham College
8818	-
8818	Horsham College
8818 Loddon	Horsham College Campaspe Mallee Region
8818 <b>Loddon</b> 4263	Horsham College Campaspe Mallee Region Cardross Primary School
8818 <b>Loddon</b> 4263 8045	Horsham College Campaspe Mallee Region Cardross Primary School Mildura Senior College
8818 <b>Loddon</b> 4263 8045 4057	Horsham College Campaspe Mallee Region Cardross Primary School Mildura Senior College Red Cliffs Primary School
8818 <b>Loddon</b> 4263 8045 4057 6251 8275	Horsham College <b>Campaspe Mallee Region</b> Cardross Primary School Mildura Senior College Red Cliffs Primary School Robinvale Consolidated School
8818 <b>Loddon</b> 4263 8045 4057 6251 8275	Horsham College <b>Campaspe Mallee Region</b> Cardross Primary School Mildura Senior College Red Cliffs Primary School Robinvale Consolidated School Robinvale Secondary College
8818 Loddon 4263 8045 4057 6251 8275 Goulbur	Horsham College <b>Campaspe Mallee Region</b> Cardross Primary School Mildura Senior College Red Cliffs Primary School Robinvale Consolidated School Robinvale Secondary College <b>n North Eastern Region</b>
8818 Loddon 4263 8045 4057 6251 8275 Goulbur 7725	Horsham College <b>Campaspe Mallee Region</b> Cardross Primary School Mildura Senior College Red Cliffs Primary School Robinvale Consolidated School Robinvale Secondary College <b>n North Eastern Region</b> Cobram Secondary College
8818 <b>Loddon</b> 4263 8045 4057 6251 8275 <b>Goulbur</b> 7725 4657	Horsham College <b>Campaspe Mallee Region</b> Cardross Primary School Mildura Senior College Red Cliffs Primary School Robinvale Consolidated School Robinvale Secondary College <b>n North Eastern Region</b> Cobram Secondary College Gowrie Street Primary School Shepparton
8818 <b>Loddon</b> 4263 8045 4057 6251 8275 <b>Goulbur</b> 7725 4657 8073	Horsham College <b>Campaspe Mallee Region</b> Cardross Primary School Mildura Senior College Red Cliffs Primary School Robinvale Consolidated School Robinvale Secondary College <b>n North Eastern Region</b> Cobram Secondary College Gowrie Street Primary School Shepparton Mooroopna Secondary College
8818 <b>Loddon</b> 4263 8045 4057 6251 8275 <b>Goulbur</b> 7725 4657 8073 8320	Horsham College <b>Campaspe Mallee Region</b> Cardross Primary School Mildura Senior College Red Cliffs Primary School Robinvale Consolidated School Robinvale Secondary College <b>n North Eastern Region</b> Cobram Secondary College Gowrie Street Primary School Shepparton Mooroopna Secondary College Shepparton High School
8818 <b>Loddon</b> 4263 8045 4057 6251 8275 <b>Goulbur</b> 7725 4657 8073 8320 1441 8422	Horsham College <b>Campaspe Mallee Region</b> Cardross Primary School Mildura Senior College Red Cliffs Primary School Robinvale Consolidated School Robinvale Secondary College <b>n North Eastern Region</b> Cobram Secondary College Gowrie Street Primary School Shepparton Mooroopna Secondary College Shepparton High School Tatura Primary School
8818 <b>Loddon</b> 4263 8045 4057 6251 8275 <b>Goulbur</b> 7725 4657 8073 8320 1441 8422	Horsham College <b>Campaspe Mallee Region</b> Cardross Primary School Mildura Senior College Red Cliffs Primary School Robinvale Consolidated School Robinvale Secondary College <b>n North Eastern Region</b> Cobram Secondary College Gowrie Street Primary School Shepparton Mooroopna Secondary College Shepparton High School Tatura Primary School Wanganui Park Secondary College
8818 Loddon 4263 8045 4057 6251 8275 Goulbur 7725 4657 8073 8320 1441 8422 Gippslar	Horsham College Campaspe Mallee Region Cardross Primary School Mildura Senior College Red Cliffs Primary School Robinvale Consolidated School Robinvale Secondary College n North Eastern Region Cobram Secondary College Gowrie Street Primary School Shepparton Mooroopna Secondary College Shepparton High School Tatura Primary School Wanganui Park Secondary College
8818 Loddon 4263 8045 4057 6251 8275 Goulbur 7725 4657 8073 8320 1441 8422 Gippslar 4970	Horsham College <b>Campaspe Mallee Region</b> Cardross Primary School Mildura Senior College Red Cliffs Primary School Robinvale Consolidated School Robinvale Secondary College <b>n North Eastern Region</b> Cobram Secondary College Gowrie Street Primary School Shepparton Mooroopna Secondary College Shepparton High School Tatura Primary School Wanganui Park Secondary College <b>n Region</b> Churchill Primary School

## Appendix 11: Interpreting and translating assignments, government schools, Victoria, 2004

Language	On-site interpreting assignments	Telephone interpreting assignments	Translating assignments	Language	On-site interpreting assignments	Telephone interpreting assignments	Translating assignments
Albanian	64	8	_	Macedonian	82	30	5
Amharic	34	7	_	Malaysian	1	_	_
Arabic	728	145	39	Maltese	2	-	-
Armenian	3	-	_	Mandarin	454	58	40
Assyrian	95	7	2	Nepalese	1	-	_
Auslan	278	-	_	Nuer	49	8	_
Bengali	1	-	_	Oromo	38	5	_
Bosnian	123	17	3	Pashtu	26	2	2
Burmese	38	4	_	Persian	106	18	14
Cambodian	279	50	10	Polish	22	16	_
Cantonese	487	66	-	Portuguese	11	1	-
Chaldean	3	-	-	Punjabi	12	-	-
Croatian	54	8	1	Romanian	18	3	-
Czech	1	-	-	Russian	37	7	-
Dari	194	53	5	Samoan	37	1	5
Dinka	138	25	_	Serbian	211	45	2
Dutch	2	-	-	Shanghainese	1	-	-
Finnish	1	_	_	Sinhalese	22	3	4
French	2	-	-	Somali	272	45	11
German	1	-	-	Spanish	166	16	5
Greek	53	4	4	Sudanese/Arabic	55	15	_
Hakka	130	30	-	Tagalog	19	-	1
Harare	3	-	-	Tamil	30	1	_
Hebrew	3	-	-	Teo chew	24	-	_
Hindi	18	7	2	Tetum	3	-	_
Hmong	11	10	2	Thai	51	5	_
Hokkien	2	-	-	Tigre	7	-	_
Hungarian	3	-	-	Tigrinya	81	17	1
Indonesian	21	1	_	Timorese Hakka	11	8	-
Italian	23	4	2	Tongan	6	1	1
Japanese	27	3	_	Turkish	540	71	9
Karen	11	1	_	Ukrainian	1	1	-
Korean	43	7	-	Urdu	9	2	1
Kurdish	30	1	-	Vietnamese	1296	315	46
Lao	26	4	_	Total	6631	1156	217

Source: All Graduates Interpreting and Translating Services Annual Report 2004