REGIONAL EVIDENCE NORTH WEST

NVVR2019 PROFILE AT A GLANCE







Education and Training

Performance and Evaluation Division

measuring what **matters**

This booklet provides demographic related information about government schools and selected initiatives in the Department of Education and Training North-Western Victoria Region.

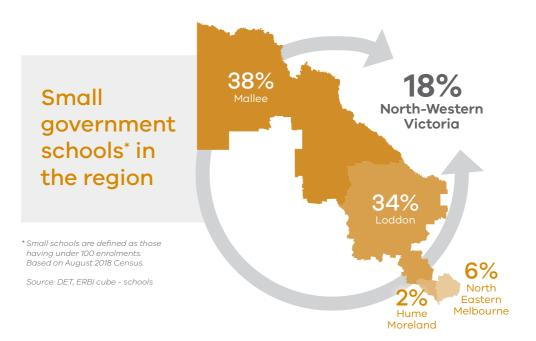
It is designed to assist you by providing key facts you can quickly reference when you need them.

School sector

SCHOOL SECTOR, 2018

	Government	Catholic	Independent	Total
Hume Moreland	66	27	9	102
Loddon	95	29	10	134
Mallee	50	13	5	68
North Eastern Melbourne	128	45	18	191
North-Western Victoria	339	114	42	495
North-Western Victoria	68%	23%	8%	
Victoria	68%	22%	10%	

Source: DET, ERBI cube - schools



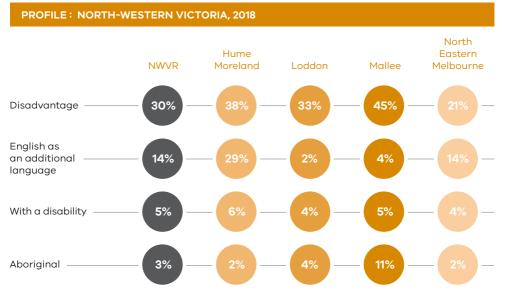
Student enrolments

ENROLMENTS BY SCHOOL SECTOR (PROPORTIONS), 2018

	Government	Catholic	Independent
Hume Moreland	65%	26%	9%
Loddon	71%	22%	7%
Mallee	74%	19%	7%
North Eastern Melbourne	67%	24%	9%
North-Western Victoria	68%	23%	8%
Victoria	64%	21%	15%

Source: DET, ERBI cube - schools

Students with additional needs



Source: DET various sources

Top 5 languages spoken at home (excluding English)



Totals represent students with English as an additional language (EAL).

Source: DET, ERBI cube - EAL

Kindergarten enrolments

KINDERGARTEN SETTINGS AND PERCENTAGE OF ENROLMENTS, 2018

	Number of services		% enrolments per setting	
	Sessional	LDC*	Sessional	LDC*
Hume Moreland	53	77	59%	31%
Loddon	62	35	76%	18%
Mallee	28	13	78%	20%
North Eastern Melbourne	96	142	54%	35%
North-Western Victoria	239	267	61%	30%

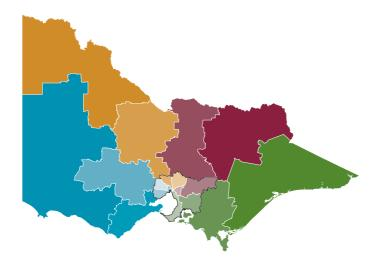
*4 year old kindergarten component.

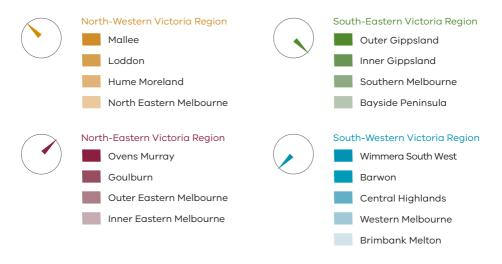
Source: DET, ERBI cube - Kindergarten

PROFILE OF CHILDREN ENROLLED IN 4-YEAR-OLD KINDERGARTEN, 2018

	Disability	Non-English speaking background	Aboriginal
Hume Moreland	7%	43%	1%
Loddon	6%	3%	4%
Mallee	5%	3%	10%
North Eastern Melbourne	5%	22%	2%
North-Western Victoria	6%	24%	3%
Victoria	5%	23%	2%

Source: DET, ERBI cube - Kindergarten







For more information contact: school.performance.data@edumail.vic.gov.au

The information in this document is subject to change. Contact the Regional Evidence Unit within Performance and Evaluation Division, Department of Education and Training for your regional data queries.